

Coachella Valley Mosquito and Vector Control District 43420 Trader Place, Indio, CA 92201 | (760) 342-8287 | cvmosquito.org Budget Workshop Via Zoom and In-Person

Tuesday, May 10, 2022

4:30 p.m.

AGENDA

The Board of Trustees will take action on all items on the agenda.

Materials related to an agenda item that are submitted to the Board of Trustees after distribution of the agenda packets are available for public inspection in the Clerk of the Board's office during normal business hours and on the District's website.

Pursuant to Assembly Bill 361, this meeting will be conducted by video and/or teleconference as well as in-person public access to the meeting location. To view/listen/participate in the meeting live, please join by calling 1-888-475-4499 (toll-free), meeting ID: 823 4890 5053, or click this link to join: https://us02web.zoom.us/j/82348905053, or attend in person at the District office located at the address listed above. Written public comment may also be submitted to the Clerk of the Board by 1:30 p.m. on May 10, 2022, at mtallion@cvmosquito.org. Transmittal prior to the meeting is required. Any correspondence received during or after the meeting will be distributed to the Board as soon as practicable and retained for the official record.

Assistance for those with disabilities: If you have a disability and need an accommodation to participate in the meeting, please call the Clerk of the Board at (760) 342-8287 for assistance so the necessary arrangements can be made.

- 1. Call to Order Benjamin Guitron, President
- 2. Roll Call

3. Confirmation of Agenda

4. Public Comments

Those wishing to address the Board should send an email to the Clerk of the Board by 1:30 p.m. on May 10, 2022, at mtallion@cvmosquito.org, or appear at the meeting to provide public comments.

- A. **PUBLIC Comments NON-AGENDA ITEMS:** This time is for members of the public to address the Board of Trustees on items of general interest (a non-agenda item) within the subject matter jurisdiction of the District. The District values your comments; however, pursuant to the Brown Act, the Board cannot take action on items not listed on the posted Agenda. **Comments are limited to a total of three** (3) minutes per speaker for non-agenda items.
- B. **PUBLIC Comments AGENDA ITEMS:** This time is for members of the public to address the Board of Trustees on agenda items (Open and Closed Sessions). **Comments are limited to three (3) minutes per speaker per agenda item.**

All comments are to be directed to the Board of Trustees and shall be devoid of any personal attacks. Members of the public are expected to maintain a professional, courteous decorum during public comments.

- **5. Overview/Discussion of the Draft FY 2022/2023 Budget** Doug Walker, Treasurer, David l'Anson, MPA, MBA/ACC., Administrative Finance Manager, and Jeremy Wittie, M.S., General Manager (**Pg. 4**)
- 6. Trustee/Staff Comment
- 7. Adjournment

Certification of Posting

I certify that on May 6, 2022, I posted a copy of the foregoing agenda near the regular meeting place of the Board of Trustees of the Coachella Valley Mosquito & Vector Control District and on the District's website, said time being at least 72 hours in advance of the meeting of the Board of Trustees (Government Code Section 54954.2)

Executed at Indio, California, on May 6, 2022.



Coachella Valley Mosquito and Vector Control District

May 10, 2022

Staff Report

Agenda Item: Budget Workshop Fiscal Year 2022-23 Draft Budget

Background:

The Finance Committee met on April 12, and May 3, 2022, to review the draft FY22-23 Budget. Staff reported that District is expecting FY21-22 will end with a favorable surplus of \$1 million. From the meetings, the Finance Committee directed staff to present some options for the surplus which the Committee reviewed and recommend one option which is presented in the attached FY22-23 Budget.

The Budget workshop will include a brief overview of the options, a walkthrough of the budget document a presentation from the Operations Manager on the developing drone program that is included in the FY22-23 budget, and a presentation from the Laboratory Manager on the Sterile Insect Technique capital project, and time for questions.

Overview of Surplus Options:

<u>Option 1</u> - Transfer the \$1million surplus from the General Fund to the newly established Capital Project Sterile Mosquito Insectary Fund Reserve.

This option was presented in the first draft of the FY22-23 Budget.

Option 2 - Put the surplus in a section 115 trust which will be restricted to be used for future CalPERS payments.

Doing this will restrict those funds for only CalPERS pension payments of which we are currently in excess of 100% funding.

Option 3 - Put the surplus in the CERBT trust for the CalPERS retiree healthcare.

This is already almost 100% funded and in FY22-23 with the annual prefunding of \$312,000, it will be over 100% funded for FY22-23

Option 4 - Use the \$1million surplus to prefund CalPERS unfunded accrued liability (UAL) as in prior year.

Communicating with the CalPERS actuary, the investment gain from 2020-21 paid off the UAL through to June 30, 2021, and the additional payment in July 2021 caused a projected surplus through June 30, 2022, of about \$1.5 million. He states that the required payment of \$190,701 is the only UAL payment

owed. He also states that the \$1.5 million surplus will cover any investment losses for the current fiscal year.

Actuary stated there would be no savings from prefunding anything over \$190,701

Option 5

Reduce assessment by \$170,000 split \$1 million between capital funds \$300,000 to Facility \$200,000 to Equipment and \$500,000 to Capital Project SIT Insectary Fund Reserve. Problem based on maintaining strong funded reserve above 70% funded we will have a deficit budget in 23/24 from \$199,308 to \$750,000 to 2026-27.

	Proposed Budget 2022-2023	Proposed Budget 2023-2024	Proposed Budget 2024-2025	Proposed Budget 2025-2026	Proposed Budget 2026-2027
Beginning Fund Balance	11,968,314	10,968,314	10,769,006	10,728,963	10,344,124
Property Taxes Current	11,029,612	11,470,797	11,700,213	11,934,217	12,172,901
Property Taxes Prior	62,165	36,817	36,817	36,817	36,817
Interest Income	42,000	42,000	42,000	42,000	42,000
Miscellaneous Revenue	63,000	63,000	63,000	63,000	63,000
Benefit Assessment Income	2,111,311	2,111,311	2,111,311	2,111,311	2,111,311
Total	13,308,089	13,723,925	13,953,341	14,187,345	14,426,030
Payroll	9,100,580	9,275,653	9,671,710	10,068,603	10,482,344
Administrative	932,243	965,580	1,004,204	1,044,372	1,086,147
Utility	116,207	120,855	125,689	130,717	135,946
Operating	2,113,043	2,163,782	2,258,933	2,358,750	2,463,506
Contribution to Capital Reserve	2,046,016	1,397,362	932,848	969,741	1,008,097
Total	14,308,088	13,923,233	13,993,385	14,572,183	15,176,039
Revenue less expenses	(1,000,000)	(199,308)	(40,044)	(384,838)	(750,010)
Ending Fund Balance	10,968,314	10,769,006	10,728,963	10,344,124	9,594,115

Figure 1 5-yearforecast with reduced assessment

Year	Starting Reserve Balance	Fully Funded Balance	Percent Funded	Rating	Annual Reserve Contribution	Special Funding Needs	Surplus Sales	Interest	Projected Reserve Expenses
2023	\$620,254	\$675,790	92%	Strong	\$86,361	\$200,000		\$2,481	\$220,551
2024	\$688,545	\$769,074	90%	Strong	\$94,997			\$2,754	\$82,360
2025	\$703,936	\$712,609	99%	Strong	\$98,797			\$2,816	\$234,384
2026	\$571,164	\$712,107	80%	Strong	\$102,749			\$2,285	\$74,815
2027	\$601,383	\$734,896	82%	Strong	\$106,859			\$2,406	\$66,600
2028	\$644,047	\$893,316	72%	Strong	\$111,133			\$2,576	\$35,500
2029	\$722,256	\$872,573	83%	Strong	\$115,578			\$2,889	\$70,580
2030	\$770,144	\$929,234	83%	Strong	\$120,202			\$3,081	\$134,050
2031	\$759,376	\$933,857	81%	Strong	\$125,010			\$3,038	\$110,500
2032	\$776,923	\$1,019,226	76%	Strong	\$130,010			\$3,108	\$103,434

Figure 2 Capital Equipment Replacement Fund maintains strong funding

	Starting				Annual	Special			Projected
	Reserve	Fully Funded	Percent		Reserve	Funding	Surplus	Interest	Reserve
Year	Balance	Balance	Funded	Rating	Contribution	Needs	Sales	Income	Expenses
2023	\$2,681,960	\$4,228,998	63.4%	Fair	\$420,000	\$300,000		\$24,718	\$439,500
2024	\$2,987,178	\$4,022,228	74.3%	Strong	\$761,520			\$29,872	\$799,670
2025	\$2,978,900	\$4,212,466	70.7%	Strong	\$791,981			\$29,789	\$222,261
2026	\$3,578,409	\$4,698,978	76.2%	Strong	\$823,660			\$35,784	\$969,401
2027	\$3,468,452	\$4,447,794	78.0%	Strong	\$856,606			\$34,685	\$773,236
2028	\$3,586,507	\$4,270,632	84.0%	Strong	\$890,871			\$35,865	\$689,565
2029	\$3,823,677	\$4,246,004	90.1%	Strong	\$926,506			\$38,237	\$390,485
2030	\$4,397,935	\$4,326,129	101.7%	Strong	\$963,566			\$43,979	\$376,864
2031	\$5,028,616	\$4,736,601	106.2%	Strong	\$1,002,108			\$50,286	\$1,480,265
2032	\$4,600,745	\$5,193,902	88.6%	Strong	\$1,042,193			\$46,007	\$175,381
2033	\$5,513,564	\$4,549,521	121.2%	Strong	\$1,083,880			\$55,136	\$715,649

Figure 3 Capital Facility Replacement Fund maintains strong funding but big jump in annual contribution in 23-24 to achieve this

Recommended Option 6 - Split the FY 21-22 \$1million surplus between capital funds:

- A. \$300,000 to Facility
 - a. With increase in contribution from Operating Budget from \$420,00 to \$590,000.
- B. \$200,000 to Equipment and,
- C. \$500,000 to Capital Project Sterile Mosquito Insectary Fund Reserve.

This will move the reserve funds from fair funding to strong (over 70% funded). Below is 5-year forecast including property tax revenue 5% increase 22-23, 4% 23-24 then 2% onwards, with Benefit Assessment staying at same level. All expenses 4% inflation.

	Proposed Budget				
	2022-2023	2023-2024	2024-2025	2025-2026	2026-2027
Beginning Fund Balance	11,968,314	10,968,314	10,968,314	10,968,315	10,913,466
Property Taxes Current	11,029,612	11,470,797	11,700,213	11,934,217	12,172,901
Property Taxes Prior	62,165	36,817	36,817	36,817	36,817
Interest Income	42,000	42,000	42,000	42,000	42,000
Miscellaneous Revenue	63,000	63,000	63,000	63,000	63,000
Benefit Assessment Income	2,281,311	2,281,311	2,281,311	2,281,311	2,281,311
Total	13,478,089	13,893,925	14,123,341	14,357,345	14,596,030
Payroll	9,100,580	9,275,653	9,671,710	10,068,603	10,482,344
Administrative	932,243	965,580	1,004,204	1,044,372	1,086,147
Utility	116,207	120,855	125,689	130,717	135,946
Operating	2,113,043	2,163,782	2,258,933	2,358,750	2,463,506
Contribution to Capital Reserve	2,216,016	1,368,054	1,062,804	809,751	841,708
Total	14,478,088	13,893,925	14,123,341	14,412,193	15,009,650
Revenue less expenses	(1,000,000)	(0)	0	(54,848)	(413,621
Ending Fund Balance	10,968,314	10,968,314	10,968,315	10,913,466	10,499,846

Figure 4 5-year forecast

	Starting Reserve	Fully Funded	Percent		Annual Reserve	Special Funding	Interest	Projected Reserve
Year	Balance	Balance	Funded	Rating	Contribution	Needs	Income	Expenses
Teal								-
2023	\$2,681,960	\$4,228,998	63.4%	Fair	\$590,000	\$300,000	\$24,718	\$439,500
2024	\$3,157,178	\$4,022,228	78.5%	Strong	\$613,600		\$31,572	\$799,670
2025	\$3,002,680	\$4,212,466	71.3%	Strong	\$638,144		\$30,027	\$222,261
2026	\$3,448,590	\$4,698,978	73.4%	Strong	\$663,670		\$34,486	\$969,401
2027	\$3,177,344	\$4,447,794	71.4%	Strong	\$690,217		\$31,773	\$773,236
2028	\$3,126,098	\$4,270,632	73.2%	Strong	\$717,825		\$31,261	\$689,565
2029	\$3,185,619	\$4,246,004	75.0%	Strong	\$746,538		\$31,856	\$390,485
2030	\$3,573,529	\$4,326,129	82.6%	Strong	\$776,400		\$35,735	\$376,864
2031	\$4,008,800	\$4,736,601	84.6%	Strong	\$807,456		\$40,088	\$1,480,265
2032	\$3,376,079	\$5,193,902	65.0%	Fair	\$839,754		\$33,761	\$175,381
2033	\$4,074,212	\$4,549,521	89.6%	Strong	\$873,344		\$40,742	\$715,649

Figure 5 Capital Facility Replacement Fund Reserve maintains strong funding

Year	Starting Reserve Balance	Fully Funded Balance	Percent Funded	Rating	Annual Reserve Contribution	Special Funding Needs	Surplus Sales	Interest	Projected Reserve Expenses
2023	\$620,254	\$675,790	92%	Strong	\$86,361	\$200,000		\$2,481	\$220,551
2024	\$688,545	\$769,074	90%	Strong	\$94,997			\$2,754	\$82,360
2025	\$703,936	\$712,609	99%	Strong	\$98,797			\$2,816	\$234,384
2026	\$571,164	\$712,107	80%	Strong	\$102,749			\$2,285	\$74,815
2027	\$601,383	\$734,896	82%	Strong	\$106,859			\$2,406	\$66,600
2028	\$644,047	\$893,316	72%	Strong	\$111,133			\$2,576	\$35,500
2029	\$722,256	\$872,573	83%	Strong	\$115,578			\$2,889	\$70,580
2030	\$770,144	\$929,234	83%	Strong	\$120,202			\$3,081	\$134,050
2031	\$759,376	\$933,857	81%	Strong	\$125,010			\$3,038	\$110,500
2032	\$776,923	\$1,019,226	76%	Strong	\$130,010			\$3,108	\$103,434

Figure 6 Capital Equipment Replacement Fund maintains strong funding

Staff Recommendation:

Staff recommends Option 6, use the \$1million surplus to transfer \$0.5million fund from the General Fund to the Capital Project Sterile Mosquito Insectary Fund Reserve, \$0.3 million to Capital Facility Replacement Fund, and \$0.2million to Capital Equipment Replacement Fund.

Doing so will meet a long-standing fiscal goal that the District ensures long-term stability, financial security, and taxpayer value by establishing a strong beginning to the Sterile Mosquito Insectary Reserve Fund while keeping the District in a strong funding position with the Capital Facility and Equipment Reserve Funds.

Attachment FY2022-23 Budget Document

Major Assumptions

REVENUE ASSUMPTION

- The Benefit Assessment rate remains at \$14.39 per Single Family Equivalent with current estimate of total revenue being \$2,281,311.
- Property tax revenue to increase 5%
- Property tax increment revenue to increase 5%

EXPENDITURE ASSUMPTION

The District employs 68 full-time equivalents (FTE), increased with seasonal (part-time) staff beginning early summer 3.8 FTE, totaling 71.8 full-time equivalents (FTE). An increase of 1.8 FTE

- Cost of living adjustment 3 % for all employees.
- CalPERS Employer Rate decrease from 9.13% to 9.12% (Classic members).
- CalPERS unfunded accrued liability (UAL) reduced from \$363,024 to \$190,024

CAPITAL RESERVES FORECAST

The total beginning Capital Fund balance for July 1, 2022, is estimated to be \$15,399,667, the ending balance at June 30, 2023 estimated to be \$15,588,231. Capital planning for FY2022-23 includes establishing Capital Project Sterile Mosquito Insectary Fund Reserve, with a \$0.5million fund transfer from the General Fund (from the \$1million FY2021-22 budget surplus). Other transfers from the General Fund include \$0.3 million to Capital Facility Replacement Fund and \$0.2million to Capital Equipment Replacement Fund.

- **General Reserve** beginning balance \$11,939,817, \$0.5million transfer to Capital Project Sterile Mosquito Insectary Fund, \$0.3 million to Capital Facility Replacement Fund and \$0.2million to Capital Equipment Replacement Fund. Ending balance **\$10,939,817**.
- Thermal Facility Remediation Fund Reserve beginning balance \$129,139, fund transfer of \$39,655 and revenue of \$15,400. No budget expenses planned in this fiscal year. Ending balance \$184,194.

• Capital Equipment Replacement Fund Reserve beginning balance \$620,254, interest and fund transfer of \$288,842 minus planned equipment purchases of \$220,551. Ending balance \$688,545.

	Starting Reserve	Fully Funded	Percent		Annual Reserve	Special Funding	Surplus	Interest	Projected Reserve
Year	Balance	Balance	Funded	Rating	Contribution	Needs	Sales	Income	Expenses
2023	\$620,254	\$675,790	92%	Strong	\$86,361	\$200,000		\$2,481	\$220,551
2024	\$688,545	\$769,074	90%	Strong	\$94,997			\$2,754	\$82,360
2025	\$703,936	\$712,609	99%	Strong	\$98,797			\$2,816	\$234,384
2026	\$571,164	\$712,107	80%	Strong	\$102,749			\$2,285	\$74,815
2027	\$601,383	\$734,896	82%	Strong	\$106,859			\$2,406	\$66,600
2028	\$644,047	\$893,316	72%	Strong	\$111,133			\$2,576	\$35,500
2029	\$722,256	\$872,573	83%	Strong	\$115,578			\$2,889	\$70,580
2030	\$770,144	\$929,234	83%	Strong	\$120,202			\$3,081	\$134,050
2031	\$759,376	\$933,857	81%	Strong	\$125,010			\$3,038	\$110,500
2032	\$776,923	\$1,019,226	76%	Strong	\$130,010			\$3,108	\$103,434

Figure 1Capital Equipment Replacement Fund maintains strong funding

• Capital Facility Replacement Fund Reserve beginning balance \$2,681,960 interest and fund transfer of \$914,718 minus facility capital improvement expenses of \$439,500. Ending balance \$3,157,178.

Year	Starting Reserve Balance	Fully Funded Balance	Percent Funded	Rating	Annual Reserve Contribution	Special Funding Needs	Interest Income	Projected Reserve Expenses
2023	\$2,681,960	\$4,228,998	63.4%	Fair	\$590,000	\$300,000	\$24,718	\$439,500
2024	\$3,157,178	\$4,022,228	78.5%	Strong	\$613,600	. ,	\$31,572	\$799,670
2025	\$3,002,680	\$4,212,466	71.3%	Strong	\$638,144		\$30,027	\$222,261
2026	\$3,448,590	\$4,698,978	73.4%	Strong	\$663,670		\$34,486	\$969,401
2027	\$3,177,344	\$4,447,794	71.4%	Strong	\$690,217		\$31,773	\$773,236
2028	\$3,126,098	\$4,270,632	73.2%	Strong	\$717,825		\$31,261	\$689,565
2029	\$3,185,619	\$4,246,004	75.0%	Strong	\$746,538		\$31,856	\$390,485
2030	\$3,573,529	\$4,326,129	82.6%	Strong	\$776,400		\$35,735	\$376,864
2031	\$4,008,800	\$4,736,601	84.6%	Strong	\$807,456		\$40,088	\$1,480,265
2032	\$3,376,079	\$5,193,902	65.0%	Fair	\$839,754		\$33,761	\$175,381
2033	\$4,074,212	\$4,549,521	89.6%	Strong	\$873,344		\$40,742	\$715,649

Figure 2 Capital Facility Replacement Fund Reserve maintains strong funding

• Capital Project Sterile Mosquito Insectary Fund Reserve beginning balance \$0, \$1million fund transfer from General fund and Operating Budget minus feasibility study expenses of \$40,000 and capital equipment of \$200,000. Ending balance \$760,000.

<u>Capital Reserves Forecast</u>	Beginning Balance July 1, 2022	Budgeted Revenue	Contribution from / (to) Operations and from Other Capital Funds	Budgeted Expenditure	Ending Balance June 30, 2023
		GENERAL FUND			
Committed Reserves: Public Health Emergency Assigned Reserves: Operations Future Healthcare Liabilities (Net OPEB Liability) Unassigned	5,052,570 6,800,000 87,247	13,478,089	(2,216,016) ⁽¹⁾	(12,262,073)	5,052,570 5,800,000 87,247
Total	11,939,817	13,478,089	(2,216,016)	(12,262,073)	10,939,817
		ILITY REMEDIATION FU			
Assigned Reserves:					
Thermal Facility Remediation Fund	129,139	15,400	39,655 ⁽¹⁾	0	184,194
Total	129,139	15,400	39,655	0	184,194
	CAPITAL E	QUIPMENT REPLACEMI	ENT FUND		
Assigned Reserves: Equipment	620,254	2,481	286,361 ⁽¹⁾	(220,551)	688,545
Total	620,254	2,481	86,361	(220,551)	488,545
	CAPITAL I	FACILITY REPLACEMEN	IT FUND		
Assigned Reserves: Facility & Vehicle Replacement	2,681,960	24,718	890,000 ⁽¹⁾	(439,500)	3,157,178
Total	2,681,960	24,718	890,000	(439,500)	3,157,178
	CAPITAL PROJECT	SIT INSECTARY CONS	TRUCTION FUND		
Assigned Reserves: Capital Project Sterile Mosquito Insectary Construction	0	0	1,000,000 ⁽¹⁾	(240,000)	760,000
Total	0	0	1,000,000	(240,000)	760,000
Total Fund Balance	15,371,170	13,520,688	-	(13,162,124)	15,729,734
⁽¹⁾ Transfer to/from Operating Budget					

Figure 3 Five Year Forecast Below is 5-year forecast includes property tax revenue 5% increase 22-23, 4% 23-24 then 2% onwards, with Benefit Assessment staying at same level. All expenses 4% inflation.

	Proposed Budget				
	2022-2023	2023-2024	2024-2025	2025-2026	2026-2027
Beginning Fund Balance	11,968,314	10,968,314	10,968,314	10,968,315	10,913,466
Property Taxes Current	11,029,612	11,470,797	11,700,213	11,934,217	12,172,901
Property Taxes Prior	62,165	36,817	36,817	36,817	36,817
Interest Income	42,000	42,000	42,000	42,000	42,000
Miscellaneous Revenue	63,000	63,000	63,000	63,000	63,000
Benefit Assessment Income	2,281,311	2,281,311	2,281,311	2,281,311	2,281,311
Total	13,478,089	13,893,925	14,123,341	14,357,345	14,596,030
Payroll	9,100,580	9,275,653	9,671,710	10,068,603	10,482,344
Administrative	932,243	965,580	1,004,204	1,044,372	1,086,147
Utility	116,207	120,855	125,689	130,717	135,946
Operating	2,113,043	2,163,782	2,258,933	2,358,750	2,463,506
Contribution to Capital Reserve	2,216,016	1,368,054	1,062,804	809,751	841,708
Total	14,478,088	13,893,925	14,123,341	14,412,193	15,009,650
Revenue less expenses	(1,000,000)	(0)	0	(54,848)	(413,621)
Ending Fund Balance	10,968,314	10,968,314	10,968,315	10,913,466	10,499,846

OPERATING BUDGET REVENUE

The five-year forecast for revenue assumes that property taxes will rise 5% for Fiscal Year (FY) 2022-23 and 4% the following year, then 2%. The total operating revenue for FY 2022-23 is forecast to increase to \$13,478,088 which is 4.0% higher than the estimated actual for Fiscal Year Ending (FYE) June 30, 2022, of \$12,932,616.

REVENUE	Amended	ESTIMATED	%	PROPOSED	% DIFFERENCE
	Budget	ACTUAL	Difference	BUDGET	
	2021-2022	6/30/2022		2022	
				-2023	
PROPERTY TAXES CURRENT	9,765,531	10,513,359	7.7%	11,029,612	5.0%
PROPERTY TAXES PRIOR	32,805	60,946	85.8%	62,165	2.0%
INTEREST INCOME	42,000	42,000	0.0%	42,000	0%
MISCELLANEOUS	63,000	35,000	-44.4%	63,000	44.4%
BENEFIT ASSESSMENT	2,299,810	2,281,311	-0.8%	2,281,311	0.0%
TOTAL	\$12,203,146	\$12,932,616	6.0%	\$13,478,089	4.0%

REVENUE ASSUMPTION

- Benefit Assessment rates per Single Family Equivalent (SFE) remains at \$14.39 per SFE estimated revenue \$2,281,311
- Property Tax Current to increase by 5% in line with Assessors Valuation.

Interest revenue stays at \$42,000. Miscellaneous revenue includes \$16,000 estimated CalCard rebate, \$35,000 for USDA refund for expenses, and \$12,000 for reimbursement for testing other mosquito & vector control districts' mosquito samples for WNV or SLE.

OPERATING BUDGET EXPENDITURE

Total Operating budget expenditure for FY2022-23 is forecast to be \$13,303,089 this is a 4% increase over the estimated actual for FYE June 30, 2022.

EXPENDITURE	ADOPTED	ESTIMATED	%	PROPOSED	% DIFFERENCE
	BUDGET	ACTUAL	Difference	BUDGET	
	2021-2022	6/30/2022		2022-2023	
Payroll	9,567,740	9,567,740	0%	9,100,580	-5%
Administrative	948,329	866,045	-9%	932,243	7%
UTILITY	107,824	114,824	7%	116,207	1%
OPERATING	2,097,953	1,797,698	-14%	2,113,043	15%
CONTRIBUTION TO CAPITAL	481,300	481,300	0.0%	2,216,016	78%
Reserves					
TOTAL EXPENSES & TRANSFERS	\$13,203,146	\$12,827,607	-2.8%	\$14,478,089	11.4%

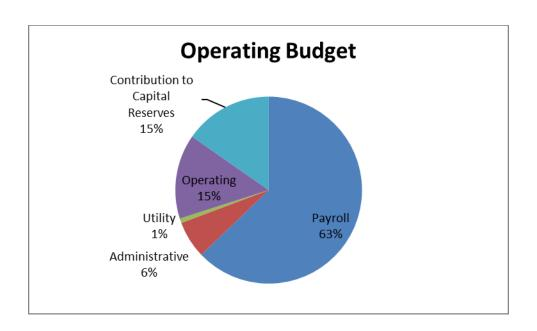


Figure 4 Operating Budget

Expenditures are broken down into Payroll, Administrative, Utility, Operating, and Contribution to Capital Reserves. Payroll costs, which account for 63% of the budget, are projected to decrease by 5% over the estimated actual for FYE June 30, 2022. The reason for the decrease is because of the prefunding of \$1million to CalPERS in prior year. Overall payroll (excluding the CalPERS prefunding) is increasing because of 5 positions recruited mid FY 21-22 are now budgeted for the full year, one additional position of Operations Program Coordinator is included, a COLA of 3 %, and employee step increases.

The 2022-23 Operating expenses are budgeted to be 15% more than the latest estimate for 2021-22. Administrative expenses are projected to increase by 7%, Utility increase by 1%, and Contribution to Capital Reserves to increase by 78% because of the funding for the construction of sterile mosquito insectary capital project. The Contribution to Capital Reserves includes \$1million transfer from General Fund which comes from the favorable surplus from FY 21-22 budget.

EXPENDITURE ASSUMPTIONS EXPENDITURE ASSUMPTION

Payroll

The District employs 68 full-time equivalents (FTE), increased with seasonal (part-time) staff beginning early summer 3.8 FTE, totaling 71.8 full-time equivalents (FTE). This is an increase of 1.8 FTE compared to prior year.

Full Time Equivalent Fiscal Year Comparison

	Adopted FY2021-22		Proposed	FY2022-23
Department	Full Time FTEs	Part Time FTEs	Full Time FTEs	Part Time FTEs
Administration	2.0	0.0	2.0	0.0
Finance	4.0	0.0	4.0	0.0
Human Resources	3.0	0.0	3.0	0.0
Information Systems	3.0	0.0	3.0	0.0
Public Outreach	4.5	0.0	5.0	0.0
Fleet Maintenance	2.0	0.0	2.0	0.0
Buildings & Grounds Maintenance	2.0	0.0	2.0	0.0
Surveillance & Quality Control	10.5	0.4	11.0	0.4
Control Operations	33.5	5.1	36.0	3.4
Total	64.5	5.5	70.0 68.0	3.8 71

- Cost of living adjustment 3 % for all employees.
- CalPERS Employer Rate decrease from 9.13% to 9.12 % (Classic members).
- CalPERS unfunded accrued liability (UAL) reduced from \$363,024 to \$190,024
- 5% increase to all Manager pay scale steps.

Surveillance and Quality Control Department (SVQC)

<u>Fully Funded Existing Position- Laboratory Technician</u>

 The addition of one full-time Laboratory Technician hired mid FY21-22, is now budgeted for full fiscal year. This will increase SVQC Department staffing by 0.5 FTE.

Operations Department

Fully Funded Existing Position – Vector Control Technicians

• Three Vector Control Technician I positions hired mid FY 21-22 is now budgeted for full fiscal year. This will increase Operations Department staffing by 1.5 FTE.

Position Added

Operations Program Coordinator. This will increase Operations Department staffing by 1.0 FTE.

Public Outreach Department

Fully Funded Existing Position - Community Liaison

 Community Liaison position positions hired mid FY 21-22 is now budgeted for full fiscal year. This will increase Public Outreach Department staff by 0.5 FTE.

<u>Upward Reclassification</u>

• Current PIO will be reclassified to Public Information Manager. PIO position will not be budgeted for FY 22-23.

Administrative Expenses

• Workers' compensation insurance dues are increased to \$281,753 from \$256,139. Retrospective adjustment is estimated to be \$75,000. The retrospective adjustment for FY2021-22 was \$143,962, which reduced the workers compensation expenses for the year to \$112,177.

Utility Expenses

• Expenses are forecast to increase slightly over the estimated actual for June 30, 2021.

Operating Expenses

- Motor fuel is increased from FY2021-22 budget to \$130,300.
- Contingency Expense of \$110,000. This amount is less than 10 % of the Operating Expenses minus the Research Budget. This expense is built into the budget in case there is a need to buy more equipment, chemicals, or aerial services.

CAPITAL BUDGET - SUMMARY

The **Thermal Facility Remediation Fund Reserve** includes rental revenue of \$15,000 and a fund transfer from the General Fund of \$39,655.

Figure 5 Thermal Facility Remediation Fund Reserve Capital Budget

Coachella Valley Mosquito and Vector Control District THERMAL FACILITY REMEDIATION FUND RESERVE

-	Proposed Budget 2022-2023	Adopted Budget 2021-2022	Estimated Actual 2021-2022	Actual 2020-2021
Beginning Fund Balance	129,139	63,688	75,239	9,109
REVENUE				
Misc Revenue				25,570
Income from Lease	15,000	15,000	15,000	17,295
Interest	400	400	400	(77)
Transfer From General Operating Fund	39,655	38,500	38,500	35,000
TOTAL REVENUE	55,055	53,900	53,900	77,787
EXPENSES				
Professional Fees				
Maintenance				11,656
Capital				
TOTAL EXPENSES	-	-	-	11,656
_				
Total Revenue Less Expense	55,055	53,900	53,900	66,131
Ending Found Balance	194 104	117 500	120 120	75 220
Ending Fund Balance	184,194	117,588	129,139	75,239

Capital Equipment Replacement Fund Reserve Budget expenses total \$220,551. This is funded from an annual transfer of \$86,361 based on the funding schedule shown in the Capital Equipment Replacement Fund Reserve Budget plus \$200,000 from the FY21-22 budget surplus.

Figure 6 Capital Equipment Replacement Fund Reserve Budget

Coachella Valley Mosquito and Vector Control District CAPITAL EQUIPMENT REPLACEMENT FUND RESERVE BUDGET

		Proposed Budget 2022-2023	Adopted Budget 2021-2022	Estimated Actual 2021-2022	Actual 2020-2021
Beginnli	ng Fund Balance	620,254	726,018	732,971	1,249,929
REVENU	E				
	Transfer from General Fund Interest	2,481	2,904	2,904	
	Sale of Assets Transfers From Operating Budget	286,361	47,506	47,506	43,187
TOTAL R	EVENUE	288,842	50,410	50,410	43,187
EXPENSI	ES				
8415 8415	Capital Outlay - IT Capital Outlay - Fleet Equipment	152,832	161,452	145,390	46,760
8415 8415	Capital Outlay - Facilities Capital Outlay - Operations	67,719	14,450	11,237	72,639
8415 8900	Capital Outlay - Lab Equipment Transfer funds to Fund 14		6,500	6,500	444,706
TOTAL E	XPENSES	220,551	182,402	163,126	564,105
Total Re	venue Less Expense	68,291	(131,992)	572,339	(520,918)
Ending F	- rund Balance	688,545	594,026	620,254	729,012

FY2022-23 Capital Facility Replacement Fund Reserve Budget includes capital expenses for areas, General Common Area, Building Interiors, Building Exteriors, and Mechanical totaling \$439,500. This is funded from transfer of \$590,000 based on the funding schedule shown in the Capital Replacement Fund Reserve Budget plus \$300,000 from the FY21-22 budget surplus.

Figure 7 - Capital Facility Replacement Fund Reserve Budget

Coachella Valley Mosquito and Vector Control District CAPITAL FACILITY REPLACEMENT FUND RESERVE BUDGET

	Proposed Budget 2022-2023	Adopted Budget 2021-2022	Estimated Actual 2021-2022	Actual 2020-2021
Beginning Fund Balance	2,681,960	2,659,312	2,649,434	1,935,038
REVENUE Transfer from Vehicle Fund		-		
Interest Transfers From Operating Budget Sale of Assets	24,718 890,000	18,395 395,294	19,312 395,294 -	840,000
TOTAL REVENUE	914,718	413,689	414,606	840,000
CAPITAL EXPENSES				
General Common Area	40,000	50,000		
Building Interiors Building Exteriors	161,500 120,000	200,000 48,000	203,462 84,715	
Mechanical	78,000	48,500	93,903	17,519
Fleet	40,000	-		108,086
TOTAL EXPENSES	439,500	346,500	382,080	125,605
Total Revenue Less Expense	475,218	67,189	32,526	714,395
Ending Fund Balance	3,157,178	2,726,501	2,681,960	2,649,434

FY2022-23 Capital Project Sterile Mosquito Insectary Fund Reserve Budget includes \$240,000 budget for equipment and feasibility study for laboratory expansion to add new insectary for the Sterile Insect Technique (SIT). This is funded from a transfer of \$500,000 from the Operating Budget and a one-off fund transfer from the General Fund of \$500,000 from the FY21-22 budget surplus.

Figure 8 Capital Project Fund

Coachella Valley Mosquito and Vector Control District CAPITAL PROJECT FUND BUDGET

	Proposed Budget 2022-2023	Adopted Budget 2021-2022	Estimated Actual 2021-2022	Actual 2020-2021
Beginning Fund Balance				
REVENUE				
Transfer from General Fund Interest	500,000			
Transfers From Operating Budget Sale of Assets	500,000			
TOTAL REVENUE	1,000,000			
CAPITAL EXPENSES				
Professional Services Capital Expenditure	40,000 200,000			
TOTAL EXPENSES	240,000			
Total Revenue Less Expense	760,000			
Ending Fund Balance	760,000			

Coachella Valley Mosquito and Vector Control District GENERAL OPERATING BUDGET

		Preliminary Budget 2022-2023	Amended Budget 2021-2022	Estimated Actual 2021-2022	Actual 2020-2021
Beginnin	g Spendable Fund Balance	11,939,817	11,122,022	11,834,807	12,482,535
REVENUI	ES				
	Property Taxes Current	11,029,612	9,765,531	10,513,359	10,149,733
	Property Taxes Prior	62,165	32,805	60,946	27,942
	Interest Income	42,000	42,000	42,000	(4,854)
	Miscellaneous Revenue	63,000	63,000	35,000	106,625
	*Benefit Assessment Income	2,281,311	2,299,810	2,281,311	2,282,794
TOTAL R	EVENUES	13,478,089	12,203,146	12,932,616	12,562,240
EXPENSE	SS .				
Payroll E	xpense				
5101	Payroll - Full Time	5,910,271	5,378,287	5,378,287	5,047,596
5102	Payroll - Seasonal	142,020	203,400	203,400	154,385
5103	Temporary Services	6,900	6,900	6,900	6,900
5105	Overtime Expenses	34,120	45,120	45,120	24,297
5150	CalPERS Employer Payment of Unfunded Liability	190,024	1,363,024	1,363,024	314,253
5150	CalPERS State Retirement Expense	562,832	510,096	510,096	469,116
5155	Social Security Expense	360,143	331,680	331,680	318,120
5165	Medicare Expense	84,227	77,570	77,570	77,707
5170	Cafeteria Plan Expense	1,263,700	1,136,828	1,136,828	1,116,117
5172	Retiree Healthcare	392,420	372,588	372,588	358,313
5180	Deferred Compensation	121,857	108,010	108,010	95,830
5195	Unemployment Insurance	32,065	34,235	34,235	35,773
Total Pay	roll Expense	9,100,580	9,567,740	9,567,740	8,018,407
Adminis	trative Expense				
5250	Tuition Reimbursement	20,000	20,000	12,000	27,148
5300	Employee Incentive	15,500	15,500	11,000	6,104
5301	Employee Support	-	-		1,028
5302	Wellness	5,600	5,600	1,000	103
5305	Employee Assistance Program	4,000	3,200	3,800	3,830
6000	Property & Liability Insurance	213,570	176,406	210,308	169,455
	Retrospective Adjustment	(20,000)	(20,000)	(22,043)	(18,097)
	Sub Total	<u>193,570</u>			
6001	Workers' Compensation Insurance	281,753	256,607	256,139	233,914
	Retrospective Adjustment	(75,000)	(75,000)	(143,962)	(74,750)
	Sub Total	<u>206,753</u>			
6050	Dues & Memberships	36,754	35,176	34,000	38,554
	State Certified Technician Fees	6,741	7,640	4,000	
6060	Public Outreach Materials	27,360	7,950	7,000	26,289
6065	Recruitment/Advertising	7,500	7,500	6,158	5,897
6070	Office Supplies	21,121	17,111	16,121	15,272
6075	Postage	5,750	5,750	1,100	1,356
6080	Computer & Network Systems	8,199	8,199	8,199	4,350
6085	Bank Service Charges	250	200	250	1,021
6090	Local Agency Formation Commission	2,400	2,400	2,243	2,164
6095	Professional Fees				
	Finance	41,300	36,000	40,000	40,703
	Information Systems	-	-		1,850
	Administration	-	40,000	22,103	7,150
	Public Outreach	3,800	71,000	59,796	2,170
	Laboratory	-	45,000	30,000	

Coachella Valley Mosquito and Vector Control District GENERAL OPERATING BUDGET

		Preliminary Budget 2022-2023	Amended Budget 2021-2022	Estimated Actual 2021-2022	Actual 2020-2021
6100	Attorney Fees - General Counsel	68,000	68,000	70,000	72,986
6100	Attorney Fees - Labor Relations	-	-		-
6100	Attorney Fees - Personnel	-	-		902
6105	Legal Services - Abatement	1,000	1,000		
6106	HR Risk Management	4,500	6,000	1,500	10,585
6110	Conference Expense				
	MVCAC Committee Assignments	13,400	11,000	6,933	
	Annual Conference Expense	21,735	18,800	15,034	5,209
	Trustee Travel	19,200	14,600	3,000	
6115	Trustee In-Lieu Expense	13,200	13,200	13,200	13,100
6120	Trustee Support Expense	7,600	7,600	1,200	682
6200	Meetings Expense	7,010	4,890	1,500	1,087
6210	Promotion & Education	28,000	5,000	5,000	23,108
6220	Public Outreach Advertising	56,000	46,000	46,000	29,196
6500	Benefit Assessment Expense	86,000	86,000	143,466	44,227
Total Adm	ninistrative Expense	932,243	948,329	866,045	696,593
Utility Ex	pense				
6400	Utilities	114,383	106,000	113,000	112,882
6410	Telecommunications	1,824	1,824	1,824	1,973
Total Utili	ty Expense	116,207	107,824	114,824	114,855
Operatin	g Expense				
7000	Uniform Expense	54,985	44,727	48,191	45,175
7050	Safety Expense	32,170	32,375	26,268	32,459
7100	Physician Fees	5,000	5,000	3,982	4,090
7150	IT Communications	56,500	56,860	50,456	64,430
7200	Maintenance Supplies	3,000	3,000	3,293	2,188
7300	Building & Grounds Maintenance	42,000	42,000	50,422	47,585
7310	Calibration & Certifcation of Equipment	6,170	6,170	6,170	12167
7350	Permits, Licenses & Fees	6,427	8,273	9,141	26,957
7360	Software Licensing	31,335	22,305	22,305	
7400	Vehicle Maintenance & Repair	44,720	44,720	41,877	43,013
7420	Offsite Vehicle Maintenance & Repair	16,882	17,343	11,205	12,027
7450	Equipment Parts & Supplies	26,940	28,620	21,797	21,412
7500	Small Tools Expense	4,700	4,400	4,200	4,137
7550	Lab Operating Supplies	35,720	36,700	24,345	18,201
7570	Green Pool Surveillance	6,000	26,000	26,000	18,966
7575	Surveillance	72,510	60,360	63,360	52,502
7600	Staff Training				
	State Required CEU	1,300	1,674	2,155	148
	Professional Development	84,400	84,150	50,872	30,247
7650	Equipment Rentals	1,000	1,000	700	829
7675	Contract Services				
	Administration	12,000	7,500	9,342	11,527
	Information Systems	45,081	12,850	9,356	61,680
	Public Outreach	2,400	1,800		
	Fleet	21,446	19,670	13,934	12,650
	Facilities	76,400	60,400	80,400	100,886
	Operations	5,500	5,500	2,317	1,908
	Abatement	2,000	2,000		-
7680	Cloud Computing Services	104,499	101,370	101,370	

Coachella Valley Mosquito and Vector Control District GENERAL OPERATING BUDGET

		Preliminary Budget 2022-2023	Amended Budget 2021-2022	Estimated Actual 2021-2022	Actual 2020-2021
7700	Motor Fuel & Oils	130,300	80,000	105,000	74,217
7750	Ops Operating Supplies	14,600	14,600	9,358	
7800	Control	-	-		
	Chemical Control	558,116	696,780	592,254	429,190
	Physical Control	15,500	14,500	-	601
7850	Aerial Applications	-	-		
	Rural	135,000	134,213	147,675	87,626
	Urban	96,000	75,000	34,200	59,570
7860	Unmanned Aircraft Applications	40,000	40,000	30,000	
8415	Operating Equipment	62,442	46,343	45,753	22,960
*8510	Research Projects	150,000	182,093	150,000	87,173
9000	Contingency Expense	110,000	109,750		
Total Ope	erating Expense	2,113,043	2,130,046	1,797,698	1,398,688
TOTAL EX	KPENSES	12,262,073	12,753,939	12,346,307	10,228,543
Contribu	tion to Capital Reserves				
8900	Thermal Remediation Reserve	39,655	38,500	38,500	38,500
8900	Capital Facility Replacement Reserve	890,000	395,294	395,294	395,294
8900	Capital Project - SIT Insectory	1,000,000			
8900	Capital Equipment Replacement Reserve	286,361	47,506	47,506	47,506
Total Con	tribution to Capital Reserves	2,216,016	481,300	481,300	481,300
TOTAL EX	KPENSES & TRANSFERS	14,478,089	13,235,239	12,827,607	10,709,843
Operatin	g Revenue Less Expenses, Transfers & Conting	e (1,000,000)	(1,032,093)	105,010	1,852,397
TOTAL GI	ENERAL FUND EXPENSES	14,478,089	13,235,239	12,827,607	10,709,843
Ending S _l	pendable Fund Balance	(1,000,000)	10,089,929	11,939,817	11,834,807

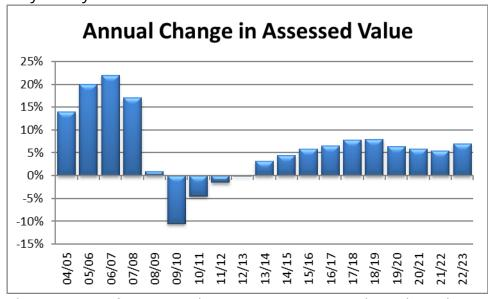
BUDGET 2022-23

REVENUE

The fiscal year runs from July 1, 2022, to June 30, 2023. The District receives revenues from property taxes and a special benefit assessment that are collected by the County of Riverside through homeowner property tax bills. These monies are assessed and collected each fiscal year according to the following property tax calendar:

Lien Date:	January 1
Levy Date:	July 1
Due Date:	November 1 – 1 st Installment
	February 1 – 2 nd Installment
Delinquent Date:	December 10 – 1 st Installment
	April 10 – 2 nd Installment

The District's three main sources of revenue are property taxes, redevelopment agency tax increment and the special benefit assessment. Revenue from property taxes is deposited directly to the County of Riverside Investment Pool until required, while the Benefit Assessment income is paid directly to the District. The Redevelopment Dissolution Act (ABX1 26) now sees tax increment income being distributed from the County rather than directly from redevelopment agencies. The main receipts of property tax and benefit assessment are distributed by the County of Riverside in January and May each year.



The amount of revenue the District receives is based on the assessed value of properties within the District's boundaries. For FY2022-23, the Riverside

County Assessor's Office is forecasting an increase of over 7% increase in assessed valuation which will result in increasing property tax and tax increment receipts.

REVENUE ASSUMPTIONS

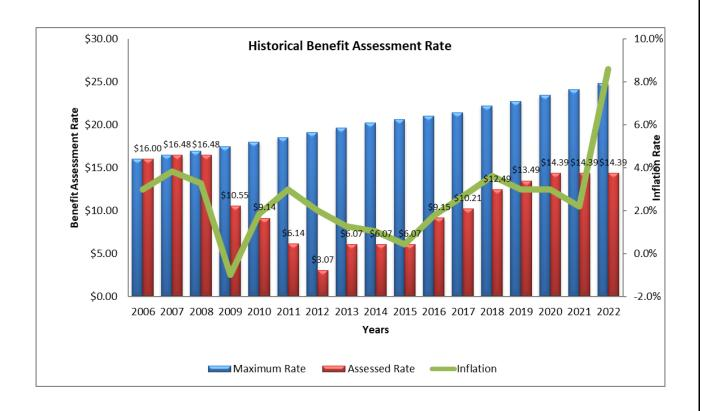
- CURRENT PROPERTY TAX TO RISE BY 5 PERCENT BASED ON ASSESSOR'S OFFICE
- BENEFIT ASSESSMENT RATES PER SINGLE FAMILY EQUIVALENT (SFE) IS REMAINS AT \$14.39 PER SFE
- CURRENT PROPERTY TAX INCREMENT TO RISE BY 5 PERCENT

Sources of Revenue

Property Tax - Current Secured: The ad valorem property tax income is the largest source of revenue for the District. According to Riverside County Assessor's Office in FY2022-23property taxes are forecast to increase by 5 percent over FY2021-22 totals.

Redevelopment Tax Increment: For FY2022-23 RDA tax increment is estimated to increase by 5 percent over FY2021-22 totals. Tax Increment increased by \$600,000 over the budget amount because of the revised methodology for calculating residual allocations.

Benefit Assessment: The District benefit assessment income was approved on July 26, 2005, and reflected in Board Resolution No. 2005-04. At that time it was granted a maximum assessment rate of \$16 per single family home, increased each subsequent year by the Consumer Price Index-U for the Los Angeles-Riverside-Orange County area as of December of each succeeding year (the "CPI"), with a maximum annual adjustment not to exceed 3%. Should the annual CPI change exceed 3%, any percentage change in excess of 3% can be cumulatively reserved and can be added to the annual change in the CPI for years in which the CPI change is less than 3%. Property owners approved the initial assessment, including the CPI adjustment schedule, allowing the assessment to be levied and adjusted annually by up to the maximum annual CPI adjustment without any additional assessment ballot proceeding.



REVENUE SUMMARY

Revenue	2022-23 Proposed Budget	2021-22 Adopted Budget	2021-22 Estimated Actual	2020-21 Actual
Property Tax - Current	11,029,612	9,747,844	10,513,359	10,149,733
Property Tax - Prior	62,165	32,805	60,946	27,942
Interest Income	42,000	42,000	42,000	-4,854
Miscellaneous Revenue	63,000	63,000	35,000	106,625
Benefit Assessment	2,281,311	2,299,810	2,309,808	2,282,794
Total Revenue	\$13,478,089	\$12,203,146	12,961,113	12,562,240

REVENUE DESCRIPTION

Revenue	Description	2022-23
Source		Budget
Property Tax – Current Secured	Secured property is generally non-movable property, such as houses and other buildings. Revenues are based on general valuation. The portion of revenue designated for taxing agencies, including special districts, is 1%.	4,457,261
Property Tax - Current Supplemental	Current Supplemental Revenues: Funds derived from supplemental tax roll changes due to sale of property or new construction. This fund derives from the 1983 law allowing reassessment of property at the time of sale or new construction, rather than at the next tax year. The portion of revenue designated for taxing agencies, including special districts is 1%.	31,172
Property Tax - Current Unsecured	Unsecured property is similar to secured property as noted above, and the revenue is based on the same formula. Unsecured property includes items such as motor homes, airplanes, boats, and other moveable personal property. The portion of revenue designated for taxing agencies, including special districts, is 1%.	199,247
RRDA Property Tax Increment	Formerly redevelopment pass-through revenue. This is budgeted with current property taxes. Forecast is plus 5%	6,305,008
Homeowners Tax Relief	This is the portion of tax funds replaced by State resources for tax relief for homeowners. In other words, the amount of homeowners' exemption on property valuation is paid to the County by the State. The portion of revenue designated for taxing agencies, including special districts, is 1%.	36,924
Property Tax - Prior Supp.	Unsecured property is as noted above; however, these revenues are for prior year taxes received. The portion of revenue designated for taxing agencies, including special districts, is 1%.	53,097
Property Tax - Prior Unsecured	Unsecured property is as noted above; however, these revenues are for prior year taxes received. The portion of revenue designated for taxing agencies, including special districts, is 1%.	9,069
Interest Income - LAIF/CDs	Return on invested funds that are held in the District's LAIF account with the State of California, Certificates of Deposits, Riverside County, bank interest, and government securities.	42,000
Other Miscellaneous	This category recognizes revenue from grants and service contracts. \$16,000	63,000
Revenue	USDA – \$35,000	
	Reimbursements from Testing – \$12,000	
Benefit Assessment	Revenues from Benefit Assessment. The rate for FY2022-23 is \$14.39 per single family equivalent (SFE).	2,281,311

COACHELLA VALLEY MOSQUITO AND VECTOR CONTROL DISTRICT

TABLE OF ORGANIZATION

Programs /	FY2022-23 Proposed	FY2021-22 Approved	FY2021-22 Estimated	FY2020-21
<u>Personnel</u>	Budget	Budget	Actual	Actual
Program 200 - Administration				
General Manager	1	1	1	1
Executive Assistant/Clerk of the I	1	1	0.8	1
	2	2	1.8	2
Program 201- Finance				
Administrative Finance Manager	1	1	1	1
Payroll Coordinator	1	1		_
Accounting Technician II	0	0 2	1 2	1
Accounting Technician I	2 4	4	4	2 4
	•	7	7	-
Program 202 - Human Resources				
Human Resources Manager	1	1	1.2	1
Human Resources Specialist	1	1	0.8	1
Administrative Clerk	1	1	1	1
Seasonal Employees (*FTE)	0 3	0 3	0 3	0.4 3.4
	3	3	3	3.4
Program 210 - Information Syste	ms			
IT Manager	1	1	1	1
IT/GIS Analyst	1	1	1	1
IT/GIS Assistant	1	1	1	1
	3	3	3	3
Program 215 - Public Outreach				
Public Information Manager	1	0	0	0
Public Information Officer	0	1	1	1
Community Liaison	2	1.5	1.5	0
Public Outreach Coordinator	0	0	0	0
Administrative Clerk	2	2	2	2
	5	4.5	4.5	3
Program 300 - Fleet Maintenance	e			
Shop Mechanic II	1	1	1	1
Shop Mechanic I	1	1	1	1
	2	2	2	2
Program 305 - Buildings & Grou	nds Maintenan	ce		
Utility Worker	0	0	0	2
Facilites Mainteance Technician I	1	1	1	0
Facilites Mainteance Technician I	1	1	1	0
	2	2	2	2
Program 400 - Surveillance &				
Quality Control				
Laboratory Manager	1	1	1	1
Vector Ecologist	2	1.5	1.5	1
Biologist	3	3.5	3.5	4
Laboratory Assistant II	1	1	1	1
Laboratory Assistant I	2	2	2	1
Laboratory Technician	2	1.5	1.5	2
Seasonal Employees (*FTE)	0.4	0.4	0.4	1
	11.4	10.9	10.9	11

COACHELLA VALLEY MOSQUITO AND VECTOR CONTROL DISTRICT

TABLE OF ORGANIZATION

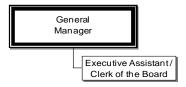
Programs /	FY2022-23 Proposed	FY2021-22 Approved	FY2021-22 Estimated	FY2020-21
<u>Personnel</u>	Budget	Budget	Actual	Actual
Program 500 - Control Operation	ns			
Operations Manager	1	1	1	1
*Operations Coordinator	1			
Field Supervisor	4	4	4	4
Administrative Clerk	1	1	1	1
Lead Vector Control Technician	3	3	3	3
Vector Control Technician II	7	7	7	7
Vector Control Technician I	19	17.5	17.5	16
Seasonal Employees (*FTE)	3.4	5.1	5.1	6.8
	39.4	38.6	38.6	38.8
TOTAL	71.8	70	69.8	69.2

^{*}FTE - Full Time Equivalent

FUND 01 – GENERAL OPERATING FUND OPERATING BUDGET 2022-23 PROGRAM 200 – ADMINISTRATION PROGRAM

PROGRAM DESCRIPTION

Administration provides executive support to the operational, professional, and support staff of the District. Administration also ensures that resolutions are adopted correctly, minutes recorded properly, and meetings are held in compliance with the requirements of the Brown and Public Records Acts.

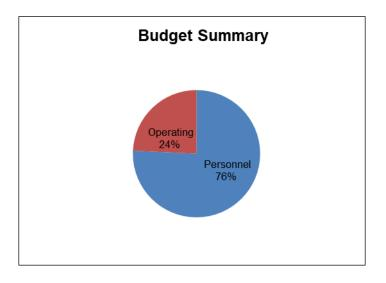


STAFFING SUMMARY

Title	2022-23 Proposed Budget	2021-22 Adopted Budget	2021-22 Estimated Actual	2020-21 Actual
General Manager	1	1	1	1
Executive Assistant/Clerk of the Board	1	1	1	1
Total Positions	2	2	2	2

EXPENDITURE SUMMARY

200 - ADMINISTRATION	2022-23 Proposed Budget	2021-22 Adopted Budget	2021-22 Estimated Actual	2020-21 Actual
Personnel	410,007	410,949		
Operations & Maintenance	132,200	158,075		
Capital				
Total Expenditures	\$545,207	\$569,024	\$	\$



ACCOUNT DESCRIPTION AND BUDGET JUSTIFICATION

Fund 01 – General Fund

Program 200 - Administration Program

Account	Description	Justification	2022-23 Budget
5101	Payroll – Full Time	General Manager (1) Executive/Clerk of the Board (1)	284,665
5150	State Retirement	District contribution to CalPERS	33,697
5155	Social Security	District contribution is 6.2% of salary	15,710
5165	Medicare	District contribution is 1.45% of salary	3,674
5170	Cafeteria Plan	Based on current election	61,701
5180	Deferred Compensation	District contribution of 3.825% of salary for Non- CSEA represented employees	9,692
5195	Unemployment Insurance	6.2% of the first \$7,000 of each employee's salary	868
5300	Employee Incentive	Jones Academy of Excellence lunch, employee anniversary plaques, employee awards and appreciation lunches, coffee and related supplies, drinking water dispensers and related supplies, flowers	6,500
6050	Corporate Memberships	CSDA \$8,300-due 12/20222 MVCAC \$12,500-due 7/2022 AMCA \$8,000-due 7/2022	28,800
6050 Sub Acct: 014	State Required CEU	Annual CDPH Recertification Fees General Manager (1)	175

6070	Office Supplies	Photocopying/printing supplies, miscellaneous office supplies, holiday cards	475
6075	Postage	Postage for public records requests and misc.	250
6090	LAFCO	SB2838 Local Government Reorganization Act of 2000 calls for payment to fund LAFCO	2,400

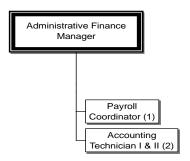
6095	Professional Fees	Emergency Operations Plan Consultant & Training	0
	_	Strategic Planning Consultant	
6100	Attorney Fees - General	General legal matters	48,000
6100	Attorney Fees -	Litigation and warrant/court appearance	20,000
Sub Acct:	Litigation		
059			
6110	MVCAC	MVCAC Committee Travel	1,400
Sub Acct:	Committee	Fall Meeting \$600	
010	Assignments	Spring and Legislative Day \$800	
6110	MVCAC Annual	MVCAC Annual Conference	1,500
Sub Acct:	Conference		
023			
6200	Meetings	Staff meetings and other meetings	2,000
	Expense		
7000	Uniform Expense	District apparel	200
7050	Safety Expense	Safety equipment, supplies, and ergonomic	2,300
		assessments and related expenses	
7600	Professional	General Manager	5,100
Sub Acct:	Development	AMCA Conference \$1,700	
027		CSDA Annual Conference \$1,600	
		Executive Assistant/Clerk of the Board	
		CSDA Clerk of the Board \$1,200	
		Webinars/other training (s) \$375	
7675	Contract Services	AIS –service plan for printer =\$ 1440/yr	12,000
		Marlin – printer lease =\$6600/yr	
		Pitney Bowes – meter lease =\$ 3960/yr	
7700	Motor Fuel & Oils	Fuel & oils for department vehicle(s)	500

FUND 01 – GENERAL OPERATING FUND OPERATING BUDGET 2022-23

PROGRAM 201 - FINANCE PROGRAM

PROGRAM DESCRIPTION

The Finance department handles all of the fiscal operations of the District. Finance work manages and assembles the annual budget, accounting work, bookkeeping etc., working with the District auditor, managing the cash flow and investments, and handling accounts payable and payroll.

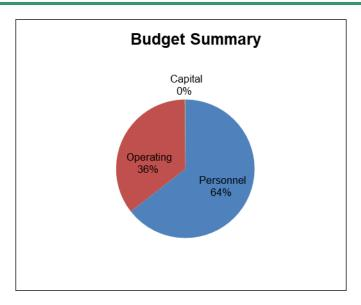


STAFFING SUMMARY

Title	2022-23 Proposed Budget	2021-22 Adopted Budget	2021-22 Estimated Actual	2020-21 Actual
Administrative	1	1	1	1
Finance Manager				
Payroll	1	1	1	0
Coordinator				
Accounting	2	2	2	3
Technician I&II				
Total Positions	4	4	4	4

EXPENDITURE SUMMARY

201 – FINANCE	2022-23 Proposed Budget	2021-22 Adopted Budget	2021-22 Estimated Actual	2020-21 Actual
Personnel	609,963	559,751		
Operations & Maintenance	335,510	292,996		
Capital	1,200	800		
Total Expenditures	\$946,673	853,547		\$



ACCOUNT DESCRIPTION AND BUDGET JUSTIFICATION

Fund 01 – General Fund Program **201 – Finance**

Accou	Description	Justification	2022-23
nt			Budget
5101	Payroll – Full	Administrative Finance Manager (1)	411,258
	Time	Payroll Coordinator (1)	
		Accounting Technician I & II (2)	
5105	Overtime	Finance Committee Meetings	500
		Annual Audits	
		Special Projects	
5150	State Retirement	District contribution to CalPERS	50,011

5155	Social Security	District contribution is 6.2% of salary	23,540
5165	Medicare	District contribution is 1.45% of salary	5,505
5170	Cafeteria Plan	Based on current election	102,889
5180	Deferred	District contribution of 3.825% of salary for Non-CSEA	14,523
F40F	Compensation	represented employees	1,736
5195	Unemployment Insurance	6.2% of the first \$7,000 of each employee's salary	
6000	Property & Liability Insurance	District wide insurance – Premium – VCJPA Liability 163,458 VCJPA Property 25,382 VCJPA General Fund 11,316 VCJPA Group Fidelity Premium VCJPA Auto 4,970 Alliant Crime 2,252 Alliant Deadly Weapons \$592 AvQuest \$5,600 Business Travel Estimated Retrospective Adjustment (\$20,000)	193,570
6050	Dues & Memberships	Government Finance Officers Association (GFOA) \$160 4 x CA Society of Municipal Finance Officers (CSMFO) \$440	440
6050	State Required	Annual CDPH Recertification Fees:	300
Sub	CEU	Administrative Finance Manager (1)	
Acct:		Accounting Technician I (1)	
014 6060	Reproduction & Printing	Cost for preparation of annual budget: printing, binding and associated supplies	1,000
6065	Advertising	Public notices for Bids, Benefit Assessment, surplus sales	3,500
6070	Office Supplies	Accounting, photocopying, binders, divider pages and miscellaneous office supplies.	1,200
6085	Bank Fees	County fees for funds held in Treasury etc.	250
6095	Professional Fees	Audit Services Actuarial Services Reserve Study Update CalPERS Administration Fees Payroll Processing Fees	41,300
6110	MVCAC	MVCAC Committee Travel	
Sub	Committee	Fall Meeting \$0.00/Employee	
Acct:	Assignments	Spring Meeting \$800/Employee	
010	10/5:5:	Planning Session \$0.00Employee	
6110	MVCAC Annual	MVCAC Annual Conference \$1,200/Employee	1,200
Sub	Conference		

Acct: 023			
6200	Meeting Expense	Staff Meeting(s)	250
6500	Benefit Assessment Expense	County charges for assessment roll \$71,000 Engineer - \$15,000	86,000
7000	Uniform Expense	District Apparel	300
7050	Safety Expense	Supplies	300
7600	Professional	Administrative Finance Manager	5,900
Sub	Development	CaPERS 1,100	
Acct:		GFOA Virtual \$500	
027		Accounting Staff	
		Abila Training \$2,200 – San Diego	
		CaPERS 1,100	
		CSMFO 1,000	
8415	Equipment	Third screen for Accounting Technicians Chair	1,200

FUND 01 – GENERAL OPERATING FUND OPERATING BUDGET 2022-23

PROGRAM 202 - HUMAN RESOURCES PROGRAM

PROGRAM DESCRIPTION

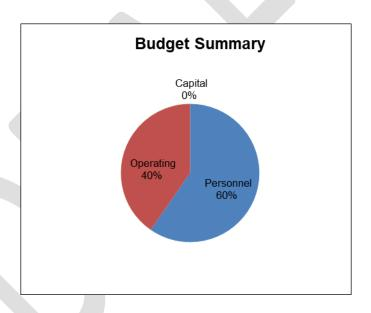
Human Resources provide comprehensive human resources services to assist all District departments in recruitment, selection, and hiring of the most qualified employees. Human Resources administers employee benefits, coordinates employee recognition, processes performance evaluations, conducts new employee orientations, coordinates training and development, and ensures compliance with District personnel policies, and State and Federal regulations.



STAFFING SUMMARY

Title	2022-23 Proposed Budget	2021-22 Adopted Budget	2021-22 Estimated Actual	2020-21 Actual
Human Resources Manager	1	1	1	1
Human Resources Specialist	1	1	1	1
Administrative Clerk	1	1	1	1
Total Positions	3	3	3	3

202 – HUMAN RESOURCES	2022-23 Proposed Budget	2021-22 Adopted Budget	2021-22 Estimated Actual	2020-21 Actual
Personnel	441,262	408,234		
Operations & Maintenance	298,624	267,642		
Capital				
Total Expenditures	739,886	\$675,876		



Fund 01 – General Fund

Program **202 – Human Resources Program**

Account	Description	Justification	2022-23 Budget
5101	Payroll – Full Time	Human Resources Manager (1) Human Resources Specialist (1) Administrative Clerk (1)	319,626
5150	State Retirement	District contribution to CalPERS	43,813
5155	Social Security	District contribution is 6.2% of salary	18,832
5165	Medicare	District contribution is 1.45% of salary	4,404
5170	Cafeteria Plan	Based on current election	41,667
5180	Deferred Compensation	District contribution of 3.825% of salary for Non-CSEA represented employees	11,618
5195	Unemployment Insurance	6.2% of the first \$7,000 of each employee's salary	1,302
5250	Tuition Reimbursement	District Education Fund to reimburse employees for tuition and textbook expenses incurred in pursuing degree programs.	20,000
5300	Employee Incentive	Employee Recognition Event and Team Building Events	9,000
5302	Wellness	Open Enrollment Supplies - \$600.00 Wellness Coach - \$5,000.00	5,600
5305	Employee Assistance Program	Wellness Works EAP services	4,000
6001	Workers' Compensation Insurance	VCJPA Workers Comp Insurance Premium \$281,752.90 Estimated Retrospective Adjustment (\$75,000)	206,753
6050	Dues & Memberships	HR Manager and HR Specialist CalPELRA - \$740 IPMA-HR - \$228 SHRM - \$438 PIHRA - \$250 Liebert Library - \$995 ASPA - \$120 DocuSign Annual Subscription - \$600 Survey Monkey Annual Subscription - \$384	2,771

6065	Recruitment & Advertising	Pre-employment background screenings - \$2,000 Advertising of classified ads for recruitment - \$2,000	4,000
6070	Office Supplies	General Office Supplies: Paper, Binders, Dividers, File Folders, Pens, etc.	4,000
		California Chamber – Required Employment Law Posters, Pamphlets, and CA HR Quick Guide - \$400	
		Desk Chairs for HR Manager, HR Specialist, and Administrative Clerk - \$900	
		Enclosed Outdoor Bulletin Board - \$1,500	
		Beyond the Bite Academy Plaques - \$300	
6106	HR Risk Management	LCW Employment Relations Consortium	4,500
6200	Meetings Expense	Staff Training Supplies LCW Consortium Hosting Supplies	300
7000	Uniform Expense	District Apparel	200
7050	Safety Expense	First aid kit supplies COVID-19 Prevention Supplies Safety equipment	3,000
7100	Physician Fees	Pre-employment physician screenings, first aid services	5,000
7600 Sub Acct: 027	Professional Development	HR Manager & HR Specialist CALPELRA \$2,200/per employee (2) LCW \$2000/per employee (2) Training Webinars	9,500
		Clerical Staff Training \$200	
	D	istrict Wide Professional Development	
7600	Beyond the Bite	Excel & Word Training (12 Attendees) - \$3,250	20,000
Sub Acct:	Academy	Becoming A Leader (Outside Speaker) - \$1,500	
065		Assigned Reading Material - \$60	
	District Wide	Violence Awareness in the Workplace Training	
	Safety Training	(Compliance Training Group) - \$875	
	District Wide	Coaching Within the Workplace (CPS-HR) - \$1,800	
	Supervisory Training	Giving and Receiving Feedback (CPS-HR) - \$1,800	
	Mandatory District Wide training	Technician MVCAC Annual 5,000	
<u> </u>			

FUND 01 – GENERAL OPERATING FUND OPERATING BUDGET 2022-23

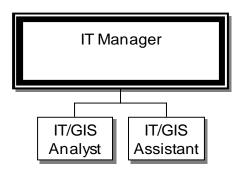
PROGRAM 210 – INFORMATION SYSTEMS PROGRAM

PROGRAM DESCRIPTION

Information Technology (IT) provides a full range of services including end-user and server support, telecommunications management, network operations, systems development and Geographical Information Services (GIS). The function of IT is to deliver innovative information technology solutions to provide citizens, the business community and District staff with convenient access to appropriate information and services, enhancing the mission and activities of the Coachella Valley Mosquito and Vector Control District.

The Geographic Information System is a division of the IT Department and a District-wide program of spatial data and application development. GIS manages the District's Mobile Inspection Application, a state-of-the-art wireless mapping and data services utilized by Vector Control, Bio-Control and Surveillance for field data capture.

It is the District's vision to become the leading environmental friendly organization in controlling mosquitoes and other vectors by being compliant with NPDES requirements through accurate recording in the GIS program of applications of all regulated and authorized public health control products.

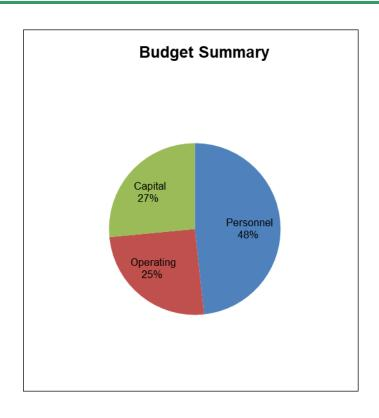


STAFFING SUMMARY

Title	2022-23	2021-22	2021-22	2020-21
	Proposed Budget	Adopted Budget	Estimated Actual	Actual
IT Manager	1	1	1	1

IT/GIS Analyst	1	1	1	1
IT/GIS Assistant	1	1	1	1
Total Positions	3	3	3	3

210 - INFORMATION SYSTEMS	2022-23 Proposed Budget	2021-22 Adopted Budget	2021-22 Estimated Actual	2020-21 Actual
Personnel	521,463	491,262		
Operations & Maintenance	267,473	249,998		
Transfer to Capital	286,361	43,187		
Total Expenditures	\$1,080,297	784,447		



Fund 01 – General Fund

Program 210 - Information Systems Program

Account	Description	Justification	
5101	Payroll – Full Time	Information Technology Manager (1) IT/GIS Analyst (1) IT/GIS Assistant (1)	392,656
5105	Payroll – Over Time	Information Technology Overtime Estimation	1,200
5150	State Retirement	District contribution to CalPERS	43,528
5155	Social Security	District contribution is 6.2% of salary	22,965
5165	Medicare	District contribution is 1.45% of salary	5,371
5170	Cafeteria Plan	Based on current selection	40,275
5180	Deferred Compensation	District contribution of 3.825% of salary for Non CSEA represented employees	14,168
5195	Unemployment Insurance	6.2% of the first \$7,000 of an employee's salary	1,301
6050	Dues & Memberships	Municipal Information Systems Association of California Certification Training Books FireFly Essentials CBT Nuggets	1,915
6050 Sub Acct: 014	State Required CEU	Annual CDPF Recertification Fees Information Technology Manager (1) IT/GIS Assistant (1)	200
6060	Reproduction & Printing	Printing materials and supplies	300
6070	Office Supplies	Paper, binders and misc. office supplies	500
6080	Computer & Network Systems	Server, Desktop, VoIP Phones, Network Equipment, Tablet Accessories	8,199
6110 Sub Acct: 010	MVCAC Committee Assignments	MVCAC Committee Travel Fall Meeting \$800/Employee Spring Meeting \$800/Employee **Sub Acct need updating**	1,600
6110 Sub Acct: 023	MVCAC Annual Conference	MVCAC Annual Conference \$1,200/Employee **Sub Acct need updating**	1,200
6200	Meetings Expense	Staff Meetings	200

6410	Telecommunications	Plain Old Telephone Service (POTS) La	ndlines	1,824
7000	Uniform Expense	District Apparel		300
7150	IT Communications	Monthly Internet	5,520.00	56,500
		Services		
		Monthly Voice Over IP (VOIP)	20,400.00	
		Phone Services Business Cell Phones &	20 400 00	
		Wireless Devices	29,400.00	
		Arkadian	480.00	
		AccuConference		
		Annual Standard	700.00	
		Wildcard SSL Renewal		
7360	Software Licensing			31,335
		ArcGIS Desktop Advanced Concurrent Use Primary	3,000.00	
		Maintenance		
		Wallechance		
		ArcGIS Desktop Standard	1,500.00	
		Concurrent Use Primary		
		Maintenance		
		A GIG D. Li. Gi. J. L	4 200 00	
		ArcGIS Desktop Standard Concurrent Use Secondary	1,200.00	
		Maintenance		
		Walledianee		
		ArcGIS Desktop Basic Concurrent	700.00	
		Use Primary Maintenance		
		ArcGIS Desktop Basic Concurrent	1,000.00	
		Use Secondary Maintenance		
		ArcGIS Enterprise Advanced Up to	10,000.00	
		Four Cores Maintenance	10,000.00	
		ArcGIS Spatial Analyst for Desktop	2,500.00	
		Concurrent Use License		
		EZ Signer Check Signing	200.00	
		Software		
		Base GeoTracker Pro	755.00	
		Subscription		
		Deployment Software: JS Reports,	1,500.00	
		DevOps, GitHub		
		Tableau Creator (Online + Desktop)	1,800.00	
		Microsoft Windows Server 2019 Cals	3,100.00	
		Microsoft Windows Server 2019	1,600.00	
		Statistical Resistance Assays Software	225.00	
7450	Equipment Parts &	Server, Desktop, VoIP Phones, 7,08	0.00	8,220
7430	Supplies	Network Equipment, Tablet	0.00	0,220
	Заррпез	Accessories		

		3G to 4G Cell Phone Migration	1,140.00		
7570	Aerial Pool		Neglected Pool Flight/Unmanned Aerial Systems		
	Surveillance	UAV Digital Map Project Salton	Sea		
7600	Professional	Municipal Information Systems	Associatio	n of California	4,600
Sub Acct:	Development	UC ESRI Conference			
027	'	Certification Training			
		State Required CEU (Gold Card)	Training		
7675	Contract Services	CivicCMS Standard	1,990.00		45,081
		Annual - District			
		Website			
		DJI Care Refresh -	150.00		
		Phantom 4 Pro Series			
		Barracuda Energizer,	5,300.00		
		Replacement & Cloud Services	4 222 22		
		DropVision Service &	1,200.00		
		Support Agreement -			
		Microscope	1 600 00		
		DropVison Service & Support – Drone	1,600.00		
		Tableau Licenses	900.00		
		for CalSurv	300.00		
		Monitor 4/5/LT GeoTracker	240.00		
		Pro Subscription	240.00		
		Sophos Firewall Maintenance	4,700.00		
		Sophos XG330 FullGuard Plus	500.00		
		with Enhanced Plus Support			
		Add-On			
		Cisco SMARTnet - Extended	3,200.00		
		Service Agreement			
		Digital Network Architecture	2,400.00		
		Essentials			
		Video Surveillance	7,168.00		
		Maintenance Agreement			
		Intercept X for Desktop	5,300.00		
		Intercept X for Server	2,637.00		
		Mobile Management	4,784.00		
7680	Cloud Computing	MedalliaZingle SMS		4,488.00	104,499
	Services (.070)	Zoom Video Communications		5,640.00	
		Inc.		6 720 00	
		Fleetio Fleet Maintenance		6,720.00	
		System Fleet Spartan Fuel		1,800.00	
		Management Maintenance		1,000.00	
		Redbeam Cloud Annual Softwa	ire	1800.00	
		Maintenance		1000.00	
		Creative Cloud ALL MLP Team	12 Mo	960.00	
		- Public Outreach Coordinator			
		Creative Cloud ALL MLP Team	12 Mo	1,920.00	
		- Community Liaison			
		Premier Support by nfpAccoun	ting	3,357.00	
		Technologies, Inc	-		
		MIP Fund Accounting Maintena	ance	9,987.00	
		& Support			

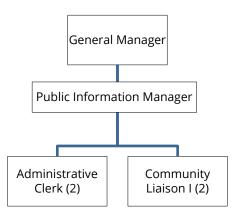
		Maintenance - Microix	2,908.00	
		Modules	2,300.00	
		TimeClockPlus Time Management	2,850.00	
		System Cloud	2,030.00	
		TeamViewer Premium	1,236.00	
		Subscription	1,230.00	
		Support for Mobile	801.00	
		Devices	001.00	
		AddOn Channel	769.00	
		CSP O365	9,744.00	
		Enterprise E3	9,744.00	
		CSP Business Basic	2 960 00	
			2,860.00	
		CSP EMS Enterprise Mobility +	13,760.00	
		Security E5 Exchange Online (Plan	126.00	
		_	120.00	
		1) Audio	675.00	
		Conference	675.00	
		Canva Pro Annual Subscription -	180.00	
		·	180.00	
		Public Outreach Coordinator Canva Pro Annual Subscription -	260.00	
		·	360.00	
		Community Liaison	12 000 00	
		Nearmap Aerial Imagery	13,000.00	
		Service	C 000 00	
		NextDoor Seasonal Subscription	6,000.00	
		(May-Sept)	707.50	
		Constant Contact Online E-Mail	787.50	
		Marketing	100.00	
		ArcGIS Online (Editor) – Vector	400.00	
		Ecologist (2)	000.00	
		ArcGIS Online (Editor) – Biologist (4)	800.00	
7680	Cloud Computing	Barracuda Essentials	3,600.00	
7000	Services (.068)	Security Edition (M365	3,000.00	
	Jei vices (.000)	Backup)		
		ArchiveSocial Social Media	2,388.00	
		Archiving Subscription	2,300.00	
		Codero Dedicated Offsite	3,800.00	
		Server	3,000.00	
8900	Transfer to Capita	33.13.		286,361
0,500	Replacement			200,301
	Теріасепіені			

FUND 01 – GENERAL OPERATING FUND OPERATING BUDGET 2022-23 PROGRAM 215 – PUBLIC OUTREACH PROGRAM

PROGRAM DESCRIPTION

The Public Outreach Department aims to educate residents and visitors of the Coachella Valley community on how to reduce mosquito and vector threats and protect public health from mosquito- and vector-borne diseases. The Department raises awareness about District programs, services, and activities through the dissemination of vector control and disease prevention information to Coachella Valley residents.

This includes the conceptualization of District materials such as brochures, news releases, feature articles, manuals; promotional items with District messaging; mass advertising; and digital content. The Department is responsible for media and stakeholder relations, community engagement, and ensuring that the District's mission and messaging are spread throughout the Coachella Valley. Departmental outreach involves presentations to city, county, community, HOAs, and partner agency meetings; staffing informational booths at fairs, health related collaborations, and community events; and interactive educational opportunities at schools or in a virtual setting.



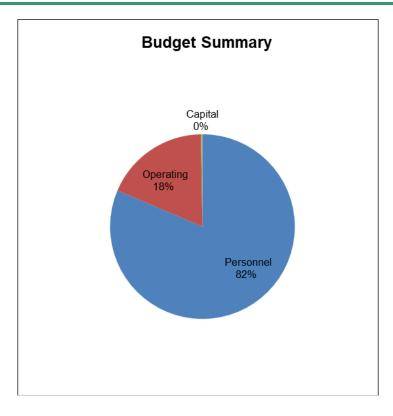
STAFFING SUMMARY

Title	2022-23 Proposed Budget	2021-22 Adopted Budget	2021-22 Estimated Actual	2020-21 Actual
Public Information	1	0	0	0
Manager				
Public Information	0	1	1	1
Officer				

Community Liaison I	2	1.5	1.5	1
Administrative	2	2	2	2
Clerk				
Total Positions	5	4.5	4.5	4

EXPENDITURE SUMMARY

215 - PUBLIC OUTREACH	2022-23 Proposed Budget	2021-22 Adopted Budget	2021-22 Estimated Actual	2020-21 Actual
Personnel	624,084	510,018		
Operations & Maintenance	140,614	152,483		
Capital	2,000	-		
Total Expenditures	766,698	\$662,501		



This year the Public Outreach Department's goals are to: 47

- Complete 2018 Strategic Implementation projects including a valley wide market research project and surveys.
- Enhance the District's public identity and trust through expanding accessibility to our education information virtually.
- Expand social media presence using targeted ads and videos.
- Create outreach campaigns with clear and consistent messaging.
- Continue to develop stronger ties with cities and local agencies to ensure local governments carry our community message of prevention and protection; provide messaging to all staff to communicate to the public.
- Continue to update the District website to be more user-friendly to the general public and enhance transparency by making content more visible to the user and develop more interactive elements.
- Refine educational outreach with more online tools for student learning and expanded District-based learning opportunities for all age levels.
- Develop and implement community and school programs training volunteers to further the mission of the District.
- Develop and carry out surveys on behavior change triggers in targeted areas and develop messaging and programs to get communities to make standing water source elimination a habit.
- Participate in the industry's training and networking programs to collaborate with nationwide outreach best practices.

Fund 01 - General Fund

Program 215 - Public Outreach Program

Account	Description	Justification	Budget
			2022-23
5101	Payroll – Full	Public Information Manager (1)	421,914
	Time	Community Liaison I (2)	
		Administrative Clerk (2)	
5103	Temporary	Intern	•
5105	Overtime	Public Outreach Events	11,920
		Date Fest	
		Evening and weekend events	
5150	State	District contribution to CalPERS	33,859
	Retirement		
5155	Social Security	District contribution is 6.2% of salary	25,156
5165	Medicare	District contribution is 1.45% of salary	5,883
5170	Cafeteria Plan	Based on current election	107,663
5180	Deferred	District contribution of 3.825% of salary for Non CSEA	15,520
	Compensation	represented employees	

Unemploymen t Insurance	6.2% of the first \$7,000 of each employee's salary	2,170
Dues and Membership	CAPIO PRSA GSM (2) Toastmasters (3)	1,058
State Required CEU	Gold card (4)	600
Reproduction & Printing	Paper – cardstock, transparency, labels ULV and WALS notification materials Invasive Aedes Inspection/Outreach materials Aedes application notices RIFA Authorization duplicate forms business cards WNV outbreak outreach materials Backpack printing Postcards Stickers Frames	23,560
Office Supplies	Desert Sun digital Subscription Die cutter replacement parts Mis office supplies	1,456
Postage	Aedes and WALS postcards Yellow Notification Postcards General Public Outreach Materials	2,000
Professional Services	Graphic design fees Professional headshots	3,800
MVCAC Committee Assignments	MVCAC Committee Assignments Fall and Spring Quarterly Legislative Day	1,600
MVCAC Annual Conference	MVCAC Annual Conference – PIO, CMs (2)	3,600
Meetings Expense	Staff Meeting(s) Spring meeting with civic leaders	2,340
Promotion & Education	Date Fest Registration Misc booth fees Science fair certificates Flyswatters Repellent Studio supplies Display banners canopy carrier foldable wagon Promotional items Sponges pencils/pens/crayons Screen patches Plastic lifecycle toys	28,000
	t Insurance Dues and Membership State Required CEU Reproduction & Printing Office Supplies Postage Professional Services MVCAC Committee Assignments MVCAC Annual Conference Meetings Expense Promotion &	t Insurance Dues and Membership State Required CEU Reproduction & Printing Paper – cardstock, transparency, labels ULV and WALS notification materials Invasive Aedes Inspection/Outreach materials Aedes application notices RIFA Authorization duplicate forms business cards WNV outbreak outreach materials Backpack printing Postcards Stickers Frames Office Supplies Desert Sun digital Subscription Die cutter replacement parts Mis office supplies Aedes and WALS postcards Yellow Notification Postcards General Public Outreach Materials Professional Services Professional Headshots MVCAC Committee Assignments MVCAC Annual Conference Meetings Staff Meeting(s) Spring meeting with civic leaders Promotion & Education Misc booth fees Science fair certificates Flyswatters Repellent Studio supplies Display banners canopy carrier foldable wagon Promotional items Sponges Pencils/pens/crayons Screen patches

		flash lightkeychains	
6220	Public Outreach Advertising	Spring Advertising Campaign Summer Advertising Campaign Social media ads Aedes campaigns	56,000
7000	Uniform Expense	Branded shirts Branded sweatshirts/jackets	1,000
7600 Sub Acct: 027	Staff Training	AMCA Annual Meeting CAPIO Annual Meeting GSMCON (2) PRSA Emergency Management Training – California Specialized Training Institute Webinars/seminars/workshops Master PIO - FEMA	11,400
7600 Sub Acct: 014	Staff Training	State VCT exams	0
7675	Contract Services	AIS –service plan for printer Marlin – printer lease	2,400
7700	Motor Fuel & Oils	Fuel & oils for department vehicle(s)	1,800
7680	Cloud Computing services	iPad and pencil (2)	2,000

FUND 01 – GENERAL OPERATING FUND OPERATING BUDGET 2022-23 PROGRAM 225 – DISTRICT WIDE

PROGRAM DESCRIPTION

District Wide budget provides overview of expenses that are not specific to any specific department or program, but are applicable to the entire organization. It includes expenses for employee recruitment advertising, tuition reimbursement and membership fees directly related to the District as a whole. Attorney fees, utilities and contingency items are estimated in this program as well since those services and related expenses are provided at the District level.

ACCOUNT DESCRIPTION AND BUDGET JUSTIFICATION

Fund 01 – General Fund Program 225 – District Wide

Account	Description	Justification	Budget 2022-23
5150.01	CalPERS Employer Payment of Unfunded Liability	District share of unfunded liability resulting from the Risk Pool consolidation & assumption changes. Classic \$184,358 PEPRA \$5,666	190,024
5172	Retiree Healthcare	CalPERS Retiree Healthcare pre-funding for future retirees Annual Required Contribution (ARC) \$312,420 For current retirees \$80,000	392,420

FUND 01 – GENERAL OPERATING FUND OPERATING BUDGET 2022-23 PROGRAM 250 – TRUSTEE SUPPORT PROGRAM

PROGRAM DESCRIPTION

The Health and Safety Code, Section 2000-2093 empowers the Board of Trustees to be the legislative body of the District. Their primary function is the establishment of policies and definition of guidelines. Trustees are also responsible for ensuring the financial stability and approval of the annual budget. The Trustee Support Program includes in-lieu expenses, travel expenses, and registration fees for attendance at conferences and training seminars that benefit members of the Board of Trustees.

ACCOUNT DESCRIPTION AND BUDGET JUSTIFICATION

Fund 01 – General Fund

Program 250 - Trustee Support Program

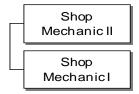
Account	Description	Justification	Budget 2022-23
5155	Social Security Expense	District Contribution 6.2%	818
5165	Medicare Expense	District Contribution is 1.45% of salary	191
5195	Unemployment Insurance	6.2% of the first \$7,000 in earnings	818
6110	Conference Travel	Registration fees and related travel expenses to attend the CSDA Conference, MVCAC Conference and Quarterly Meetings. In addition designated Trustee per Resolution 2011-24 to attend MVCAC Annual, Spring, Fall and Summer meetings and AMCA	19,200
6115	In-Lieu	State law permits a maximum of \$100/Month compensation payable to each Trustee for conducting District business, for attending Board and Committee meetings.	13,200
6120	Trustee Support	Expenses for meals during official meetings dealing with direct support of Trustee activities. Security services public meetings	7,600
7000	Uniform Expense	District Shirt for each Trustee	200

FUND 01 – GENERAL OPERATING FUND OPERATING BUDGET 2022-23

PROGRAM 300 - FLEET MAINTENANCE PROGRAM

PROGRAM DESCRIPTION

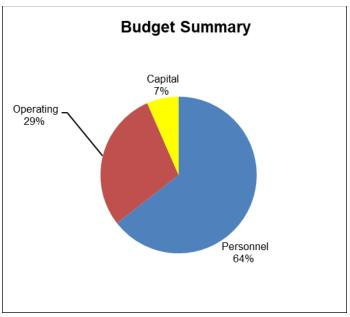
Fleet Maintenance is tasked with the maintenance, repair and upgrade of all District vehicles, trailers, off-road vehicles including ATV's, Argos, golf carts, work horse and other special equipment.



STAFFING SUMMARY

Title	2022-23 Proposed Budget	2021-22 Adopted Budget	2021-22 Estimated Actual	2020-21 Actual
Shop Mechanic II	1	1	1	1
Shop Mechanic I	1	1	1	1
Total Positions	2	2	2	2

300 - FLEET MAINTENANCE	2022-23 Proposed Budget	2021-22 Adopted Budget	2021-22 Estimated Actual	2020-21 Actual
Personnel	229,742	216,898		
Operations & Maintenance	103,298	99,909		
Capital	23,427	2,928		
Total Expenditures	\$356,467	320,035		



Fund 01 – General Fund

Program 300 - Fleet Maintenance Program

Account	Description	Justification	Budget 2022-23
5101	Payroll – Full Time	Shop Mechanic II (1) Shop Mechanic I (1)	165,787
5105	Overtime	Required work outside normal hours for emergencies	1,500
5150	State Retirement	District Contribution to CalPERS	13,341
5155	Social Security	District Contribution is 6.2% of salary	9,876
5165	Medicare	District Contribution is 1.45% of salary	2,310
5170	Cafeteria Plan	Based on current election.	36,061
5195	Unemployment Insurance	6.2% of the first \$7,000 of each employee's salary	868
6050 Sub Acct: 014	State Required CEU	Annual CDPH Recertification Fees Shop Mechanic II (1) Shop Mechanic I (1)	300
6070	Office Supplies	Printer toners, paper, misc. batteries, inventory bins and general office supplies	535
6200	Meeting Expense	Staff Meeting(s)	150
7000	Uniform Expense	Rentals of department uniforms	2,300

7050	Safety Expense	Nitrile Gloves	3,220
		Welding Helmet	•
		Protective Eye Wear	
		Hearing Protection	
		Protective Footwear	
		ATV/UTV Helmets (3)	
7350	Permits, Licenses	Recurring fees for permits,	3,270
	& Fees	Smog certificates	
		AQMD Annual Testing	
		AQMD Emission Fees	
		AQMD Liquid Fuel Disp	
		EPA ID Registration Fee	
7400	Vehicle Parts &	Repairs and Maintenance Supplies: CarQuest, Napa,	24,000
	Supplies	Batteries for fleet vehicles & <i>trailers</i>	•
7400	Specialty Vehicle	Repairs and Maintenance Parts, Supplies and Tires for	13,000
Sub Acct:	Parts & Supplies	District specialty off-road vehicles such as: Argo,	,
025		Forklifts, Workhorses, Polaris	
7400	Tire Services	Vehicle Tire Management	7,720
Sub Acct:			.,
064			
7420	Offsite Vehicle	Windshield Replacement Services	16,882
	Maintenance &	Washing Services	10,002
	Repair	Towing Services	
		Alignment Services	
		Part Assembly	
		Key Duplication	
		Hazardous Chemical Removal Services	
		Body Repair Services	
		Vehicle Graphics & Lettering	
		Dealership services	
		Forklift (Gas) Tire Purchase/Installation	
7450	Equipment and	Fasteners, electrical supplies, parts for all equipment	E 720
7430	Application Parts	not considered a registered vehicle, ULV Equipment ,	5,720
	& Supplies	welding equipment supplies and repairs, repairs and	
	& supplies	parts for major equipment (hoists, air compressor,	
7500	Croall Tools	power reels, tire mounting equipment)	2.500
7500	Small Tools	Replacement of small tools	3,500
	Furniture &		
	Equipment (Non-		
7600	Capital)	State Benefit of SELETurinia # 400	
7600	State Required	State Required CEU Training \$400 per person	
Sub Acct:	CEU	Certification exam application fees	
014			
7600	Professional	Napa, General trainings, ASE certification A1-A8, and	300
Sub Acct:	Development	related travel expenses	
027	1	Shop Mechanic I and Shop Mechanic II	

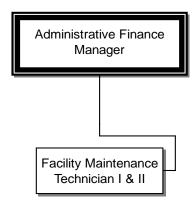
7675	Maintenance	Annual support fees for Fleet Maintenance programs:	20,246
	Contracts	Networkfleet Services	
		ALLDATA Repair & Diagnostics	
		Genisys EVO 5.0 Handheld Software Updates	
		Light Duty Harness plus OBD-II Adapter Kit	
		5500-Diagnostics + GPS	
		Light Duty Harness plus OBD-II Adapter Kit	
7700	Motor Fuel & Oils	Fuel & oils for department vehicle(s)	1,500
8415	Non-Capitalized	6' Recycled Rubber Parking Blocks for Fleet Parking	23,427
	Equipment	Traffic Safety Square Column Protector	•
		Crew Chief Upright Portable Oil Draining	
		Steniner Protect-O-Screen Welding Screen	
		Rhino Mobile Fixturing Welding Stations & Clamps	

FUND 01 – GENERAL OPERATING FUND OPERATING BUDGET 2022-23

PROGRAM 305 - BUILDINGS & GROUNDS MAINTENANCE PROGRAM

PROGRAM DESCRIPTION

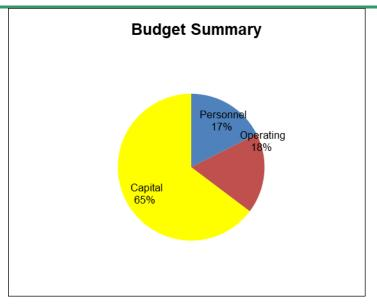
The Buildings and Grounds Maintenance is tasked with the maintenance, repair and upgrade of all District facilities, property and special equipment that maintains the District facility and grounds in excellent condition. Additionally, the department oversees the service contracts for Heating, Ventilating, and Air Conditioning maintenance, Landscape maintenance, Janitorial service, and Security.



STAFFING SUMMARY

Title	2022-23 Proposed Budget	2021-22 Adopted Budget	2021-22 Estimated Actual	2020-21 Actual
Facility	2	2	2	2
Maintenance				
Technician I & II				
Total	2	2	2	2
Positions				

305 BUILDINGS & GROUNDS MAINTENANCE	2022-23 Proposed Budget	2021-22 Adopted Budget	2021-22 Estimated Actual	2020-21 Actual	
Personnel	252,407	239,241			
Operations & Maintenance	254,143	230,072			
Capital	929,655	431,344			
Total Expenditures	1,436,204	\$900,657			



Fund 01 – General Fund

Program 305 - Buildings & Grounds Maintenance Program

Account	Description	Justification	Budget 2022-23
5101	Payroll - Full Time	Facility Maintenance Technician I & II (2)	176,621
5105	Overtime	Required work outside normal hours	2,000
5150.01	State Retirement Expense	District contribution to CalPERS	14,187
5155	Social Security Expense	District contribution is 6.2% of salary	10,578

5165	Medicare Expense	District contribution is 1.45% of salary	2,474
5170	Cafeteria Plan	Based on current election	45,678
5195	Unemployment Insurance	6.2% of the first \$7,000 of each employee's salary	868
6050 Sub Acct: 014	State Required CEU	Annual CDPH Recertification Fees: Facility Maintenance Technician I & II (2)	300
6200	Meeting Expense	Staff Meeting(s)	150
6400	Utilities	Burrtec Waste \$5,500 So Cal Gas Co \$3,800 Imperial Irrigation District \$77,000 Indio Water Authority \$15,000 Valley Sanitary District \$8,083	109,383
7000	Uniform Expense	Rentals of department uniforms, towels and mats	6,600
7050	Safety Expense	Safety Equipment & Supplies First aid materials, safety clothing, protective footwear, etc.	3,350
7200	Household Supplies	Cleaning supplies, paper towels, toilet paper, floor products, disinfectants, hand soap, latex gloves, trash bags, etc.	3,000
7300 Sub Acct: 012	Repair & Maintenance	Bio Building, Laboratory and Tank Room Includes replacement lighting for tank room	10,000
7300 Sub Acct: 024	Repair & Maintenance	Administration Building	5,000
7300 Sub Acct: 035	Repair & Maintenance	Operations Building	5,000
7300 Sub Acct: 044	Repair & Maintenance	Shop and Grounds	16,000
7300 Sub Acct: 049	Repair & Maintenance	Special Projects:	5,000
7300 Sub Acct: 053	Solar Panel Maintenance	Solar panel cleaning Maintenance & repairs	1,000
7350	Permits, Licenses & Fees	City of Indio Private Fire Hydrant Place of Assembly Alarm Permit	1,260

		Desert Fire Extinguisher Automatic Fire System Service – Flammable Storage 1 Automatic Fire System Service – Flammable Storage 2 Fire Extinguishers Testing/Certification Fire Suppression Testing/Certification	
7500	Small Tools	Replacement of tools – Landscaping Equipment	1,200
7600 Sub Acct: 027	Professional Development	Electrical Troubleshooting & Preventative Maintenance Workshop Part II and related lodging/travel expenses	3,000
7650	Equipment Rentals	Rental of power tools, heavy equipment and vehicles	1,000
7675	Contract Services	Janitorial Services \$56,000 Security Alarm Services \$2,400 Security Services \$18,000	76,400
7700	Motor Fuel & Oils	Fuel & Oils for department vehicle(s)	800
8900 Sub Acct: 066	Transfer to Thermal Remediation Fund	Contribution to capital reserves	39,655
8900 Sub Acct: 067	Transfer to Facility Capital Reserves	Annual Reserve Contribution	890,000

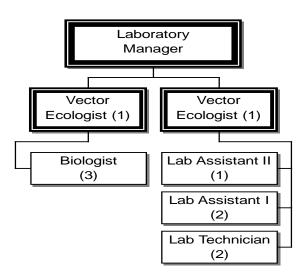
FUND 01 – GENERAL OPERATING FUND OPERATING BUDGET 2022-23 PROGRAM 400 – SURVEILLANCE AND QUALITY CONTROL PROGRAM

PROGRAM DESCRIPTION

The District's Surveillance and Quality Control Program is charged with conducting vector surveillance and disease detection; quality control and efficacy of products; implementing the biological control program; partnering with community organizations for physical control; and ensuring compliance with environmental regulations.

Determining where vectors are and whether residents are at risk of contracting an arboviral disease are important components of the District's Integrated Vector Management (IVM) Program. The staff monitors and analyzes data including immature and adult mosquito abundance; virus activity in mosquitoes and wild birds; and climate variables such as temperature, humidity, and Salton Sea water level. This analysis, our virus transmission risk model, allows Operations and Public Outreach Departments to focus control efforts where they will have the most impact.

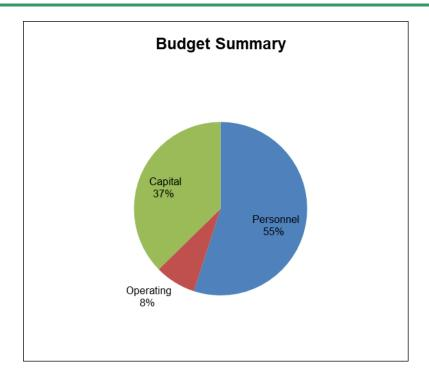
The Surveillance and Quality Control Program conducts quality control assays, product efficacy assays, and resistance assays to ensure that control products and biological control organisms work as they should. Assays are also conducted to assist the Control Operations Department in using the most effective dose and method of application in the field. This department is responsible for production of the biological control organisms used in the IVM program and for working with community organizations to develop and evaluate physical control of vectors. Staff also oversee and report on environmental and regulatory issues related to vector control.



STAFFING SUMMARY

Title	2022-23 Proposed Budget	2021-22 Adopted Budget	2021-22 Estimated Actual	2020-21 Actual
Laboratory	1	1	1	1
Manager				
Vector Ecologist	2	1.67	1.67	1
Biologist	3	3.33	3.33	4
Laboratory	1	1	1	1
Assistant II				
Laboratory	2	2	2	1
Assistant I				
Laboratory	2	1.5	1.5	2
Technician				
Seasonal	0.4	1.3	1.3	0.5
Employees (FTE)				
Total Positions	11.4	11.8	11.8	10.5

400 – SURVEILLANCE AND QUALITY CONTROL	2022-23 Proposed Budget	2021-22 Adopted Budget	2021-22 Estimated Actual	2020-21 Actual
Personnel	1,472,949	1,337,407		
Operations & Maintenance	205,233	221,215		
Capital	1,000,000	24,500		
Total Expenditures	2,678,183	1,583,122		



This year the Surveillance and Quality Control Department's goals are to:

- Revise Aedes surveillance: The District detected Aedes aegypti within its service area in 2016. As the detections of new locations have primarily involved service requests from residents, trapping was driven by location. The Surveillance and Quality Control Department adjusted the location of traps in 2021 for some of the jurisdictions and will be completing that in 2022.
- Rapid detection of arbovirus samples: The Surveillance and Quality Control Department currently conducts virus testing for the *Culex*

mosquitoes that it collects, testing for West Nile virus, St. Louis encephalitis virus, and western equine encephalomyelitis virus. Testing these mosquitoes at the District has benefited the District's Control Operations Department and the residents by allowing for a rapid response to positive samples. In reviewing the continued need for expanded arbovirus testing that has been necessary with the remergence of St. Louis encephalitis virus, the Surveillance and Quality Control Department has expanded the number of samples budgeted to be tested.

- Examine product efficacy: The Surveillance and Quality Control Department will examine several new and existing mosquito control products to define the efficacy and residual activity for mosquitoes in the Coachella Valley. Assays planned include using adulticides in storm water structures, coverage of area-wide applications using truck-mounted equipment to mosquito sources in urban portions of the valley, examination of adulticide applications in response to virus-positive mosquito samples, and efficacy of products approved for controlling mosquito larvae. The Department will continue examining procedures needed for Sterile Mosquito Control Methods, including better understanding of the behavior of *Aedes aegypti*.
- Ensure regulatory compliance: The Surveillance and Quality Control
 Department will continue to ensure that the District is compliant with
 relevant environmental laws and regulations. In this fiscal year, the
 Surveillance and Quality Control Department will apply for the
 District's National Pollutant Discharge Elimination System permit for
 compliance with state enforcement of the Clean Water Act if it
 becomes available.

ACCOUNT DESCRIPTION AND BUDGET JUSTIFICATION

Fund 01 - General Fund

Program 400 - Surveillance and Quality Control Program

Account	Description	Justification	Budget 2022-23
5101	Payroll – Full Time	Laboratory Manager (1) Vector Ecologist (1.67)	1,045,965
		Biologist (3.33)	1,0 10,0 00
		Laboratory Assistant II (1)	
		Laboratory Assistant I (2)	

		Laboratory Technician (15)	
5102	Payroll – Seasonal	1Seasonals (890 max hours) per seasonal (0.5FTE)	16,020
5103	Temporary Services	Health Careers Connection Intern \$6,900	6,900
5105	Overtime	Holiday Tank and Colony Care – 44 hours ULV Calibration - 8 hours ULV Evaluations – 5 Evaluations -160 hours • CSEA -24 Hours/Evaluation • Teamster – 8 Hours/Evaluation Emergency/Epidemic/ Response and Special Projects • CSEA – 20 hours • Teamster – 20 hours Total Hours – 252 hours	12,000
5150	State Retirement	District contribution to CalPERS	98,178
5155	Social Security	District contribution is 6.2% of salary	64,039
5165	Medicare	District contribution is 1.45%	14,977
5170	Cafeteria Plan	Based on current elections	184,084
5180	Deferred Compensation	District contribution of 3.825% of salary for Non CSEA represented employees	25,577
5195	Unemployment Insurance	6.2% of the first \$7,000 of each employee's salary	5,208
6050	Dues & Memberships	ESA \$155 (3) SOVE \$70 (3) Board Certified Entomologist renewal \$100 (1) FAA UAS Certification \$150 (2-year license)	925
6050 Sub Acct: 014	State Required CEU	Exams for 2 employees for 4 exams each (8 X 36)	576
6060	Reproduction and Printing	Fees for publishing scientific manuscripts	2,500
6070	Office Supplies	Printing and general office supplies Printer contract \$2,000 Office supplies \$2,000 Posters (12) \$1,200 3D printer supplies (\$3,000)	8,200
6075	Postage	PCR Confirmation Shipping 5 times/season \$100/shipment = \$500 Misc. Shipping \$1500 UPS – includes Aedes samples for CDZ testing	2,000

6110	MVCAC	MVCAC Committee Travel	7600
Sub Acct:	Committee	Fall Meeting \$1000/Employee (3)	
010	Assignments	Planning Meeting northern CA - \$800/Employee (2)	
		Spring Meeting northern CA \$1000/Employee (3)	
6110	MVCAC Annual	MVCAC Annual Conference \$1,200/Employee (5)	6000
Sub Acct:	Conference		
023	NA .: 5	C. COM	
6200	Meeting Expense	Staff Meeting(s)	500
7000	Uniform Expense	District Apparel	8,885
		Professional Shirts \$175/Employee (7 = \$1225)	
		Cintas Rental Uniforms Year = \$7,420	
		Towel Purchase Cleaning Service \$240/year	
7050	Safety Expense	Personal protection equipment	5,000
		Laboratory & Field safety equipment	
7310	Maintenance &	PCR Maintenance Contract \$2,900	6,170
FUND 14	Calibration	Microscope services \$770	
		BSL Cert & Hood Certification \$1,000	
		Pipette Calibration \$1,500	
7350	Permits		1,900
		RivCo DEH Level II Waste Permit - 55	
		AQMD Annual Emergency Electric Generator Permit	
		Fee	
		AQMD Generator Emissions Flat Fee	
		NPDES Clean Water Act permit	
7450	Equipment Parts	Small equipment for laboratory, routine replacement,	5,500
	& Supplies	wear and tear – 3,500	
		Distilled water (Puretec) - 2000	
7550	Lab Operating	Routine supplies and maintenance, mosquito rearing	29,000
	Supplies	supplies, 6,000	
		AirGas – dry ice \$18,000	
		Biohazard disposal - \$5,000	
7575	Surveillance –	External Mosquito PCR	7,310
Sub Acct:	External PCR	Confirmation testing at DART \$110 (5 pools at	
026		\$22)	
		• Aedes pools - \$6600 (300 pools at \$22 each)	
		Supplies for external PCR - \$600	
7575	Surveillance –	Internal Mosquito PCR @ \$6.50/Sample Testing 6000	39,000
Sub Acct:	Internal PCR	pools	-
045		•	
7575	Surveillance –	Traps & Parts – routine needs \$9000	19,700
Sub Acct:	Traps & Parts	Batteries for traps - \$3000	-
057		BG Lures - \$3200	
		Replace 20 of BG Sentinel traps - \$4500	

7600	Professional	AMCA \$1,500/Employee (4)	18,650
Sub Acct:	Development	ESA \$2,000/Employee (3)	
027		IFA \$1,500/Employee (2)	
		PBESA \$1500/Employee (1)	
		CSDA \$650/Employee (1)	
		Professional development courses -\$1500	
7700	Motor Fuel & Oils	Fuel & oils for department vehicle(s)	25,000
8415	Equipment	Digital pipettes (single and multi-channel) (\$6,200)	11,200
		Chairs (task chairs at benches) - \$5000	
8900	Transfer to Capital	Transfer to capital project fund for Insectory	1,000,000
	Project Fund	Construction	

2021-2022 SEASONAL HIRING SCHEDULE

PROGRAM	PERIOD	NUMBER
Mosquito Traps	7/1 – 11/30/22	1

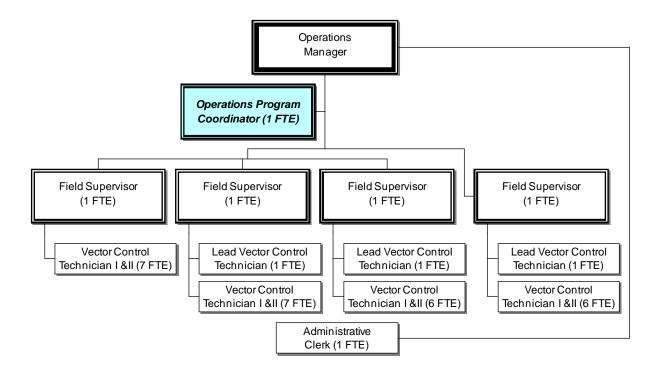
FUND 01 – GENERAL OPERATING FUND OPERATING BUDGET 2022-23

PROGRAM 500 - CONTROL OPERATIONS PROGRAM

PROGRAM DESCRIPTION

Control Operations Program is responsible for environmentally friendly and effective suppression of pathogen-carrying vectors and mosquitoes for the purpose to reduce the transmission risks to humans and other animals of diseases caused by West Nile, Saint Louis and western equine virus. The District covers a 2,400 square mile area where a dozen resort and residential communities provide ample vector and nuisance species habitat ranging from the Salton Sea marshes to agricultural habitats, neglected pools and different urban locations. State Certified Vector Control Technicians take care of site inspections, surveillance, preventive chemical applications, and, when appropriate, use biocontrol measures such as use of mosquito-eating fish and other integrated vector management control methods. They also execute a call - requested inspections for controlling red imported fire ants, eye gnats and flies, and provide site inspections for rodent proofing residential and public properties and other nuisance and vector species.

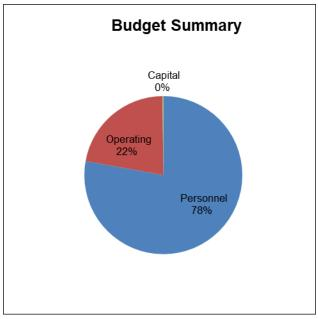
The Red Imported Fire Ants (RIFA) program is focused on suppressing the population of RIFA and maintaining the level of infestation to minimum. Currently the program is addressing large green areas/golf courses as well as the residential call reporting RIFA infestation.



STAFFING SUMMARY

Title	2022-23 Proposed Budget	2021-22 Adopted Budget	2021-22 Estimated Actual	2020-21 Actual
Operations Manager	1	1	1	1
Operations	1	0	0	0
Coordinator				
Field Supervisor	4	4	4	4
Administrative Clerk	1	1	1	1
Lead Vector Control	3	3	3	3
Technician				
VCT II	7	7	7	7
VCT I	19	17.5	17.5	16
Seasonal Employees	3.4	5.1	5.1	6.8
(FTE)				
Total Positions	39.4	38.6	38.6	38.8

500 - CONTROL OPERATIONS	2022-23 Proposed Budget	2021-22 Adopted Budget	2021-22 Estimated Actual	2020-21 Actual
Personnel	3,954,431	3,663,039		
Operations & Maintenance	1,159,656	1,229,793		
Capital	24,615	24,615		
Total Expenditures	\$5,138,702	4,917,447		



Fund 01 – General Fund

Program **500 – Control Operations Program**

Account	Description	Justification	Budget 2022-23
5101	Payroll – Full Time	See staffing summary	2,691,778
5102	Payroll – Seasonal	10 Seasonal 700 hours (890 max) per seasonal FTE 3.4	126,000
5105	Overtime	Budgeted in contingency	5,000
5150	State Retirement	District Contribution to CalPERS	232,218
5155	Social Security	District Contribution is 6.2% of salary	168,629
5165	Medicare	District Contribution is 1.45% of salary	39,437
5170	Cafeteria Plan	Based on current election	643,682
5180	Deferred Compensation	District contribution of 3.825% of salary for Non CSEA represented employees	30,760
5195	Unemployment Insurance	6.2% of the first \$7,000 of each employee's salary	16,926
6050	Dues & Membership	SOVE (1) FAA Certifications	845

6050	State Required	Annual CDPH Recertification Fees:	4,290
Sub Acct:	CEU	Operations Manager (1)	•
014		Field Supervisor (4)	
		Lead Technician (3)	
		Vector Control Technician II (8)	
		Vector Control Technician (14)	
		@\$143/each	
6070	Office Supplies	General office and printing supplies	5,000
6075	Postage	UPS/USPS mailing costs – anticipate abatement mailings	1,500
6110	MVCAC	MVCAC Committee Travel	1,600
Sub Acct:	Committee	Planning Meeting - \$800/Employee	
010	Assignments	Spring Meeting \$800/Employee	
6110	MVCAC Annual	MVCAC Annual Conference - (1) OPS Manager, (2)	7,835
Sub Acct:	Conference	Supervisors, (1) Lead Tech, (1) VCT Talk/Poster	
023			
6200	Meetings Expense	Staff and Farmer Meeting(s)	1,120
7000	Uniform	Uniforms Mats for Operations, Shop and Lab = \$6825;	35,000
	Expense	100 Bath Towels = \$1014; 125 Bar Towels = \$520.00;	
		Environmental Fees=\$10,364.12; auto replace towels =	
		\$620; Loaner Shirts = \$881.14; Supervisor Shirts	
		\$120/Sup (5) = \$600yr	
		700 x 4 = 2,800 x 12 =33,600	
7050	Safety Expense	Personal Protection Equipment: Gloves, boots, safety	15,000
		glasses, Deet, Dog Shield, Gatorade	
7450	Equipment	Technician Sprayers (Murayama, B&G, Solo), Herd	7,500
	Parts &	spreaders, parts and supplies	
	Supplies		
7600	State Required	Certification exam application fees	1,000
Sub Acct:	CEU	Make-up training expenses	
014			
7600	Professional	In House Training CDs/DVDs, Equipment Certification	6,250
Sub Acct:	Development	Training	
027			
		OSHA Training - \$250 for Safety Officer	
		AMCA - Ops. Mgr., 2 Field Supervisors @\$2000/ea.	
7675	Contract	DBM	5,500
	Services	Marlin Leasing	
7700	Motor Fuel & Oils	Fuel and oils for department vehicles/equipment	100,000
7750	Field Supplies	Routine operating and maintenance supplies to aide control efforts	14,600
7800	Control	Total control budget	558,116

7800 Sub Acct: 028	Chemical Control	Larviciding/Adulticiding Products, Rodent Inspection Products, Fly, Eye Gnat Control Products WALS Vectobac WDG 5200 lbs. Aqua-Reslin 2 gallons 209,054.60 RIFA proudtcs 98,953	
7800 Sub Acct: 037	Physical Control	Source reduction – Artesian Well Rebate; Xeripave; Vegetation Management (suburban /rural), Fly Control	13,500
7850 Sub Acct: 029	Aerial Applications Rural	Larviciding and Adulticiding of Salton Sea Marsh Habitats and/or Duck Clubs. Aerial Adulticiding in response to WNV outbreak Salton Sea Aviation (\$2350/hr.)	135,000
7850 Sub Acct: 038	Aerial Applications Urban	Aerial services for larviciding for <i>Aedes aegypti</i> in urban areas @ \$3,000/hr. x 4-hour treatments @ 8 treatments	96,000
7860	Unmanned Aircraft Applications	Treatment applications & support for staff to implement drone program.	40,000
8415	Operations Equipment	Operations Equipment B & G Sprayers Solo Herd Spread Seeders Maruyama's Hand Spreaders Colt Handheld foggers (3) = \$12000 Solos (15) =\$2500	24,615
9000	Contingency Expense	Based on risk assessment	110,000

FUND 01 – GENERAL OPERATING FUND OPERATING BUDGET 2022-23 PROGRAM 580 – ABATEMENT/SOURCE REDUCTION

PROGRAM DESCRIPTION

The Abatement Expense department supports the costs associated with the abatement procedure such as court filing fees and contract services to provide corrective measures to abated property such as pool draining and yard cleaning to reduce health and safety hazards.

EXPENDITURE SUMMARY

580 – ABATEMENT	2022-23 Proposed Budget	2020-21 Adopted Budget	2020-21 Estimated Actual	2019-20 Actual
Personnel	-	-	-	-
Operations & Maintenance	5,000	5,000	-	-
Capital	-	-	-	-
Total Expenditures	\$5,000	\$5,000	\$-	\$-

ACCOUNT DESCRIPTION AND BUDGET JUSTIFICATION

Fund 01 – General Fund

Program **580 - Abatement**

Accoun t	Description	Justification	Budget 2022-23
6105	Legal Services/ Filing Fees	Legal fees/ filing fees concerning abatement	1,000
7675	Contract Services	Expenses of contract services to provide corrective actions to abated property, if needed.	2,000
7800	Physical Control	Source reduction – Artesian Well Rebate; Xeripave; Vegetation Management (suburban /rural) , Fly Control	2,000

FUND 01 – GENERAL OPERATING FUND OPERATING BUDGET 2022-23 PROGRAM 600 – RESEARCH PROGRAM

PROGRAM DESCRIPTION

BACKGROUND:

The District has had a long beneficial relationship with the vector control researchers from universities and other state/federal organizations. The purpose of research funded by the District is to develop and evaluate applied vector and vector-borne disease surveillance and/or integrated vector management (IVM) strategies. These projects ultimately improve the District's operations and surveillance programs and make the best use of the District's financial resources. Funded research leaves a legacy of knowledge in the form of publications and presentations that can be used by mosquito control districts in California, nationally, and around the world.

COLLABORATIVE RESEARCH PROJECTS

The goal of the collaborative research projects will be to develop and evaluate applied vector and vector-borne disease surveillance and/or integrated vector management (IVM) strategies. Funded projects should improve CVMVCD's operations and surveillance programs and make best use of the District's financial resources.

Listed below are CVMVCD's research interests for 2022-23:

CVMVCD Research Interests

These are the general interests of CVMVCD. Projects should address at least one of the following:

- 1. Arbovirus transmission cycles and environmental factors experienced in the Coachella Valley that may enhance the amplification of arboviruses within these cycles.
- 2. Implementation of newly emerging physical, biological, and chemical control methods for mosquito control in the Coachella Valley, including sterile mosquito studies.

- 3. Implementation of newly emerging mosquito surveillance methods in the Coachella Valley.
- 4. Development and application of novel control strategies for the red imported fire ant, *Solenopsis invicta*, in Coachella Valley urban habitats.
- 5. Development and application of novel surveillance and control strategies for synanthropic flies (e.g., eye gnats, house flies, filth flies) in rural and urban habitats in the Coachella Valley.

Specific Interests:

CVMVCD is highly interested in projects that address specific control issues in the Coachella Valley. Examples of these are, but are not limited to:

- 1. Implementation of novel mosquito or arbovirus surveillance methods or enhancement of current surveillance methods in the Coachella Valley.
 - a. Aedes mosquitoes and their associated arboviruses
 - b. Culex quinquefasciatus and Cx. tarsalis
 - c. West Nile Virus, St. Louis Encephalitis virus, Western Equine Encephalomyelitis virus
- 2. Development and implementation of novel or enhanced physical, chemical, and biological control methods targeting at least one of the following:
 - a. Mosquitoes (primarily *Cx.tarsalis, Cx. quinquefasciatus, Ae. aegypti*)
 - b. Red imported fire ants, Solenopsis invicta
 - c. Synanthropic flies (e.g. eye gnats, house flies, filth flies)
- Analysis of environmental factors experienced in the Coachella Valley that may influence the amplification of arbovirus transmission with suggested operational strategies to minimize transmission.

RFP will be issued in the summer of 2022

ALLOCATION TO THE AMERICAN MOSQUITO CONTROL ASSOCIATION (AMCA) MOSQUITO RESEARCH FOUNDATION (MRF)

SUMMARY – The Mosquito Research Foundation is devoted to funding needed research to enhance the understanding of the ecology of mosquitoes and the epidemiology of the diseases that they transmit. The MRF moved from being

an independent granting agency to being governed through the American Mosquito Control Association in 2017. Currently one member from the District serves on the committee which is reviewing the guidelines and proposals.

POTENTIAL BENEFITS – Helping support the MRF allows more projects impacting mosquito control in the United States to be funded than what the District alone can fund.

ACCOUNT DESCRIPTION AND BUDGET JUSTIFICATION

Fund 01 – General Fund

Program 600 - Research Program

Account	Description	Justification	Budget 2022-23
8510	Research Projects	Funds available for research Fund encumbered \$87,173.40 Balance \$62,826.60 Budget for annual 2022 is \$125,653.14	150,000

FUND 01 – GENERAL OPERATING FUND OPERATING BUDGET 2022-23 PROGRAM 601 – USDA COOP AGREEMENT PROGRAM

PROGRAM DESCRIPTION

BACKGROUND:

The District has had beneficial relationship with the United States Department of Agriculture (USDA). A group of investigators at the USDA Center for Medical, Agricultural and Veterinary Entomology (CMAVE) conduct research to evaluate vector control strategies in hot, arid environments with the main goal of finding methods to protect US soldiers overseas from vectors and vector borne diseases. Their research is funded by the Department of Defense Deployed Warfighter Program. The USDA CMAVE researchers selected our District to investigate vector control strategies because of the environmental similarity to locations in the Middle East, as well as the District's staff and facility to assist in research. The District provides labor, materials, and laboratory space to assist in the research projects. In return the District gets funds to compensate for the use of staff time and materials, funding for District staff to receive extra information in vector control by funding travel to conferences, up-to-date information on vector control methods in our desert environment, and the opportunity to work alongside from and learn from outstanding researchers.

ACCOUNT DESCRIPTION AND BUDGET JUSTIFICATION

Fund 01 - General Fund

Program 601 - USDA COOP Agreement Program

Account	Description	Justification	Budget 2022-23
4530	USDA Reimbursement	Reimbursements for expenses encumbered by the District for research projects under Agreement No. 58-6036-5-003	35,000

Account	Description	Justification	Budget 2022-23
7550	Materials & Supplies	Materials and supplies for research projects	7,100

FUND 01 – GENERAL OPERATING FUND OPERATING BUDGET 2022-23 PROGRAM 602 – LABORATORY TESTING PROGRAM

PROGRAM DESCRIPTION

BACKGROUND:

The District began testing mosquito samples for the three most common arboviruses of public health concern in California, St Louis Encephalitis virus (SLE), Western Equine Encephalitis virus (WEE) and West Nile virus (WNV) at the District's expanded laboratory in late 2014. The District routinely tests about 6,000 mosquito samples. The District has the capability to test more samples with the existing staff. The District has been in discussion with other nearby vector control agencies to perform testing of mosquito samples for these agencies. The District performs testing for the cost of materials and labor used. This would allow for these agencies to test mosquito samples at a lower cost than sending them to the UC Davis Arbovirus Research and Training (DART) group. If the District tests more samples then the cost of testing will stay low as more samples tested per plate makes the testing process cheaper per sample. However, the District only wants to test samples for a few smaller agencies as too many samples would increase labor. This will be the 7th year for testing samples.

Goal to Test 1,000 samples

ACCOUNT DESCRIPTION AND BUDGET JUSTIFICATION

Fund 01 - General Fund

Program **602 - Laboratory Testing Program**

Account	Description	Justification	Budget 2022-23
4530	Reimbursement	Reimbursements for testing	14,000

Account	Description	Justification	Budget 2022-23
7575	Materials & Supplies	Materials and supplies \$6.50/Sample	6,500

Coachella Valley Mosquito and Vector Control District THERMAL FACILITY REMEDIATION FUND RESERVE

	Proposed Budget 2022-2023	Adopted Budget 2021-2022	Estimated Actual 2021-2022	Actual 2020-2021
Beginning Fund Balance	129,139	63,688	75,239	9,109
REVENUE				
Misc Revenue				25,570
Income from Lease	15,000	15,000	15,000	17,295
Interest	400	400	400	(77)
Transfer From General Operating Fund	39,655	38,500	38,500	35,000
TOTAL REVENUE	55,055	53,900	53,900	77,787
EXPENSES				
Professional Fees				
Maintenance	-	-		11,656
Capital				
TOTAL EXPENSES	-	-	-	11,656
Total Bossessa Lace Essacra				
Total Revenue Less Expense	55,055	53,900	53,900	66,131
Ending Fund Balance	184,194	117,588	129,139	75,239

FUND 12 – THERMAL FACILITY REMEDIATION FUND RESERVES BUDGET 2022-23

PROGRAM 900 -THERMAL FACILITY REMEDIATION FUND RESERVES

PROGRAM DESCRIPTION

This program details capital expenditures for ongoing improvements at the District's Thermal Facility. In FY2008-09, substantial funds were used to finance a remediation action plan that included capping the soil with asphalt. One of the recommendations from the engineering firm hired to design the remedial action plan was to repair or repave the whole area every 10 years. Estimated cost based on today's valuation is \$450,000; increase by CPI of 3 % the estimated liability is \$605,000. Revenue to fund this includes a transfer from the General Fund and Rental Income from the lease with the current occupiers, both annually increased by CPI.

BUDGET SUMMARY

900 -THERMAL	2022-23	2021-22	2021-22	2020-21
FACILITY REMEDIATION	Proposed Budget	Adopted Budget	Estimated Actual	Actual
FUND RESERVES	Duager	Dudget	Actual	
Beginning Fund Balance	63,688	63,688	75,239	9,109
Revenue & Transfer from				
General Fund	55,055	53,900	53,900	77,787
Evnanditura	0	0	0	11,656
Expenditure	U	U	U	11,030
Ending Fund Balance	184,194	117,588	129,139	75,239

Element Objective and Strategy: The objective of the Thermal Facility Remediation Fund Reserves is enhancing the quality of life for the community through fiscally responsible funding of the remediation and maintenance program. Our strategy is to fund the continual lifetime remediation maintenance obligation over a continual ten year period.

ACCOUNT DESCRIPTION AND BUDGET JUSTIFICATION

Fund 12 – Thermal Facility Remediation Fund Reserves

Program 900 – THERMAL FACILITY REMEDIATION FUND RESERVES

Revenue

Account	Description	Justification	Budget 2022-23
4900	Transfer from Gen Fund	Transfer from General Operating Fund	39,655
4520	Interest	Interest from investments	400
4530	Miscellaneous Receipts	Lease agreement with Coachella Unified School District	15,000

Expenditure

Account	Description	Justification	Budget 2022-23
6095	Professional Fees	Project Manager	
8415	Paving	Remediation project	

Funding Schedule (Inflation 3%)

Fiscal Year						
Ending	Year	Estimated Expense	Revenue	Fund Transfer	Fund Balance	% Funded
	0	450,000				
FYE 6/30/21	1	463,500	17,295	35,000	63,688	14%
FYE 6/30/22	2	477,405	15,000	38,500	117,188	25%
FYE 6/30/23	3	491,727	15,000	39,655	171,843	35%
FYE 6/30/24	4	506,479	15,450	40,845	228,138	45%
FYE 6/30/25	5	521,673	15,914	42,070	286,121	55%
FYE 6/30/26	6	537,324	16,391	43,332	345,844	64%
FYE 6/30/27	7	553,443	16,883	44,632	407,359	74%
FYE 6/30/28	8	570,047	17,389	45,971	470,719	83%
FYE 6/30/29	9	587,148	17,911	47,350	535,980	91%
FYE 6/30/30	10	604,762	18,448	48,771	603,199	100%

Coachella Valley Mosquito and Vector Control District CAPITAL EQUIPMENT REPLACEMENT FUND RESERVE BUDGET

		Proposed Budget 2022-2023	Adopted Budget 2021-2022	Estimated Actual 2021-2022	Actual 2020-2021
Beginniı	ng Fund Balance	620,254	726,018	732,971	1,249,929
REVENU	E				
	Transfer from General Fund Interest Sale of Assets	2,481 -	2,904 -	2,904	
	Transfers From Operating Budget	286,361	47,506	47,506	43,187
TOTAL R	EVENUE	288,842	50,410	50,410	43,187
EXPENSI	ES				
8415 8415	Capital Outlay - IT Capital Outlay - Fleet Equipment	152,832	161,452	145,390	46,760
8415	Capital Outlay - Facilities		14,450	11,237	-
8415 8415 8900	Capital Outlay - Operations Capital Outlay - Lab Equipment Transfer funds to Fund 14	67,719	6,500	6,500	72,639 - 444,706
TOTAL E	XPENSES	220,551	182,402	163,126	564,105
Total Re	venue Less Expense =	68,291	(131,992)	572,339	(520,918)
Ending F	Fund Balance	688,545	594,026	620,254	729,012

FUND 13 – CAPITAL REPLACEMENT FUND BUDGET 2022-23 PROGRAM – INFORMATION TECHNOLOGY, FACILITIES, OPERATING AND LAB EQUIPMENT

PROGRAM DESCRIPTION

The Capital Replacement Fund Budget Program is tasked with the purchasing, replacement and upgrade of all District facilities, property, vehicles, information technology equipment and major software.

EXPENDITURE SUMMARY

FLEET, FACILITIES, OPERATING & LAB EQUIPMENT	2022-23 Proposed	2021-22 Adopted	2021-22 Estimated	2020-21 Actual
Beginning Fund Balance	Budget 620,254	Budget 726,018	Actual 732,971	1,249,929
		•	·	, ,
Revenue	2,481	2,904	2,904	0
Transfers from Operating Budget	286,361	47,506	47,506	4,3187
Transfer to Facility Fund	-			(444,706)
Capital Expenditure	(220,551)	(182,402)	(163,126)	(119,399)
Ending Fund Balance	688,545	666,141	726,018	729,012

ACCOUNT DESCRIPTION AND BUDGET JUSTIFICATION

Fund 13 - Capital Replacement Fund

Revenue

Description	Justification	Budget Amount 2022-23
Bank Interest	Interest from Equipment Replacement Fund	2,481
Transfer from Operating Budget	Equipment Replacement – Annual Depreciation	286,361

ACCOUNT DESCRIPTION AND BUDGET JUSTIFICATION

Fund 13 – Capital Replacement Fund

Account	Description	Justific	cation	Budget 2022-23
8415	Capital Outlay - IT	Intel Server Host Surface Laptop 3 Core i7 dGPU/16GB/ 512GB 13.5 Human Resources (1) Biologist (3)	10,000.00 10,000.00	152,832
		USB-C to VGAI Adapter for Surface Laptop	280.00	
		USB-C to HDMI Adapter for Surface Laptop	280.00	
		Dock for Surface Book	640.00	
		Microsoft Scult Ergonomic Keyboard with Mouse	500.00	
		HEX Surface Book Sleeve	1160.00	
		19" EA 193MI-BK LED Monitor	2,320.00	
		Tripp Lite Isobar Surge Protector	360.00	
		Samsung Tablet Galaxy S6 Laboratory Assistant	2,697.00	
		Laboratory Technician		
		Samsung Tablet Cover	135.00	
		Video Surveillance Storage Archiver	130,000.00	
8415	Capital Outlay -	BigTex 50LA Tandem Axle Ut		67,719
	Operations	Monitor LT2 in Portable Case UAV Trailer UAV 200 Gallon Tank	•	
		UAV 200 Gallon Tank UAV 10 Gallon Tank UAV Inverter Generator		
		Operations Polaris Ranger E\	/	

		In	come / Expe	ense Years 0	to 10						
	Fiscal Year	2022-23	2023-24	2024-25	2025-26	2026-27	2027-28	2028-29	2029-30	2030-31	2031-32
	Starting Reserve Balance	620,254	688,545	703,936	571,164	601,383	644,047	722,256	770,144	759,376	776,923
	One off Reserve Contribution	200,000									
	Annual Reserve Contribution	86,361	94,997	98,797	102,749	106,859	111,133	115,578	120,202	125,010	130,010
	Interest Earnings	2,481	2,754	2,816	2,285	2,406	2,576	2,889	3,081	3,038	3,108
	Total Income	909,096	786,296	805,549	676,198	710,647	757,756	840,724	893,426	887,423	910,041
#	Component										
Shop	Equipment										
301	Vehicle lift					50,000					
302	Coats tire changer					-					
303	Coats wheel balancers					5,000					
304	Air compressor		5,000								
305	Electric hoist lift overhead winch		8,000								
306	Metal insert gas (mig) welder					4,000					
307	Tungsten inert gas (tig) welder					4,200					
308	Tube bender					1,400					
309	Metal-cutting band saw										
310	Drill press					2,000					
311	Electric forklift										
312	Electric forklift charging station										
312	Genie GS1930 Scissor Lift										
313	Jet HN-16T Bench Hand Notcher										
314	Abrasive Media Cabinet Vertical										
	Sub Total	_	13,000	-	-	66,600	-	-	-		

						_					
Labo	ratory Equipment										
401	Electric Automatic Steam Pressure Ste	erilizer			11,320						
402	Lab Furniture										
403	MagMax Express									49,000	
404	Qiagen Retsch Tissue Lyser									5,500	
405	ABI 7500 Fast RT-PCR Machine									56,000	
406	DropVision Microscope & Software			10,000							
407	Network Automation Engine										
408	ULT Freezer										
409	Tissue Lyser										
410	Microplate Washer				10,495						
	Sub Total	-	_	10,000	21,815	_	_	-	-	110,500	

		Inc	ome / Expe	ense Years	0 to 10						
	Fiscal Year	2022-23	2023-24	2024-25	2025-26	2026-27	2027-28	2028-29	2029-30	2030-31	2031-32
Opera	ations Equipment			-	-					-	
5001	& Monitor Mapping Equipment				16,000						
5002	4S GPS Monitor Tracking Unit				14,000						
5003	Tifa Power Fogging & ULV Machine							18,000			
5004	Workhorse							8,370			
5005	Workhorse							8,370			
5006	Workhorse							8,370			
5007	Workhorse							8,370			
5008	Cushman Hauler 800X Cart						7,100				
5009	Cushman Hauler 800X Cart						7,100				
5010	Cushman Hauler 800X Cart						7,100				
5011	Cushman Hauler 800X Cart						7,100				
5012	Cushman Hauler 800X Cart						7,100				
5013	2018 Polaris Sportsman 1000										
5014	Polaris Ranger EV	16,912									
5015	Polaris Ranger EV	16,912									
5016	2012 Frontier 650 Argo		23,000								
5017	2014 EZ-Go 1500			9,800							
5018	2014 EZ-Go Terrain 1500			9,700							
5019	2019 Argo								22,700		
5020	Polaris Ranger 700 HD Quad										
5021	2010 Polaris Ranger700HD Quad & Ma	attracks									
5022	Nurse Trailer										
5023	Guardian 190 ES ULV Fogger w/ GPS 8	: Monitor Ma	pping Equipr	nent							
5024	A1 Super Duty Mister							19,100			19,100
5025	A1 Super Duty Mister								19,100		1,145
5026	Adulticide Mixing Station										
5027	Big Tex 50LA Tandem Axle Utility Trail	3,245									
5028	Monitor LT2 in Portable Case	2,200									
5029	Monitor LT2 in Portable Case	2,200									
5030	Mobile UAV Trailer, 250 gallon tanks	20250									
5031	Mobile UAV Honda Inverter Generator	6,000									
Sub To	otal	67,719	23,000	19,500	30,000	_	35,500	70,580	41,800	_	20,245

Income / Expense Years 0 to 10											
	Fiscal Year	2022-23	2023-24	2024-25	2025-26	2026-27	2027-28	2028-29	2029-30	2030-31	2031-32
IT Eq	uipment										
2101	Polycom VOIP Telephones										7,000
2102	IT Toughbooks - replacement tablets			30,000							
2103	Cisco Catalyst Network Switch			9,245							
2104	Storage Area Network Server		9,300								9,300
2105	Board Room A/V Equipment										49,829
2106	Precision Vision Drone		17,060								17,060
2107	Supervisor Laptops				10,000						
2108	Manager Laptops				13,000						
2109	Desktops		20,000								
2110	IT Staff Laptops HP Zbook G5 Mobile	e WS									
2111	PrecisionVision 35 Application Drone										
2112	Samson Galaxy Docking Stations										
2113	5 Cisco Switches plus equipment										
2114	2021 Laptop, tablet equipment etc										
2115	Fuel Management System										
2116	Intel Server	10,000									
2117	Surface Latops 4	10,000									
2118	Samson Galaxy Tablets	2,832									
2119	Video Surveillance Archiver	130,000									
	Sub Total	152,832	46,360	39,245	23,000			-	-	-	- 83,189
T Soft	ware		:				:				
2107	Accounting Software								16,000)	
2108	Microix Budget Software								76,250		
2109	ESRI ArcGIS (Upgraded)			150,639							
2110	Website			15,000							
	Sub Total	-	-	165,639	-	-			92,250		
	Total Expenses	220,551	82,360	234,384	74,815	66,600	35,500	70,580	134,050	110,500	103,434
	Ending Reserve Balance	688,545	703,936	571,164	601,383	644,047	722,256	770,144	759,376	776,92	806,607

Funding Level

		Funding Level	Rating		Interest				0.40%
		0-30%	Weak		Contribution Infla	ation			10.00%
		31-70	Fair						
		71-100	Strong						
Year	Starting Reserve Balance	Fully Funded Balance	Percent Funded	Rating	Annual Reserve Contribution	Special Funding Needs	Surplus Sales	Interest	Projected Reserve Expenses
2023	\$620,254	\$675,790	92%	Strong	\$86,361	\$200,000		\$2,481	\$220,551
2024	\$688,545	\$769,074	90%	Strong	\$94,997			\$2,754	
2025	\$703,936	\$712,609	99%	Strong	\$98,797			\$2,816	\$234,384
2026	\$571,164	\$712,107	80%	Strong	\$102,749			\$2,285	\$74,815
2027	\$601,383	\$734,896	82%	Strong	\$106,859			\$2,406	\$66,600
2028	\$644,047	\$893,316	72%	Strong	\$111,133			\$2,576	\$35,500
2029	\$722,256	\$872,573	83%	Strong	\$115,578			\$2,889	\$70,580
2030	\$770,144	\$929,234	83%	Strong	\$120,202			\$3,081	\$134,050
2031	\$759,376	\$933,857	81%	Strong	\$125,010			\$3,038	
2032	\$776,923	\$1,019,226	76%	Strong	\$130,010			\$3,108	\$103,434

Coachella Valley Mosquito and Vector Control District CAPITAL FACILITY REPLACEMENT FUND RESERVE BUDGET

	Proposed		Estimated	
	Budget	Adopted Budget	Actual	Actual
_	2022-2023	2021-2022	2021-2022	2020-2021
Beginning Fund Balance	2,681,960	2,659,312	2,649,434	1,935,038
REVENUE				
Transfer from Vehicle Fund	_	-		
Interest	24,718	18,395	19,312	
Transfers From Operating Budget Sale of Assets	890,000	395,294	395,294 -	840,000
TOTAL REVENUE	914,718	413,689	414,606	840,000
CAPITAL EXPENSES				
General Common Area	40,000	50,000		
Building Interiors	161,500	200,000	203,462	
Building Exteriors	120,000	48,000	84,715	
Mechanical	78,000	48,500	93,903	17,519
Fleet	40,000	-		108,086
_				
TOTAL EXPENSES	439,500	346,500	382,080	125,605
Total Revenue Less Expense	475,218	67,189	32,526	714,395
_				
Ending Fund Balance	3,157,178	2,726,501	2,681,960	2,649,434

FUND 14 – DISTRICT FACILITY CAPITAL REPLACEMENT FUND BUDGET 2022-23

PROGRAM 950 - DISTRICT FACILITY CAPITAL REPLACEMENT FUND

PROGRAM DESCRIPTION

This program details capital expenditures for ongoing improvements at the District's Indio Facility. In FY2017-18, a reserve study projected 30 year costs for maintenance, repair and replacement of District facilities and equipment.

BUDGET SUMMARY

950 - DISTRICT FACILITY CAPITAL REPLACMENT FUND	2022-23 Proposed Budget	2021-22 Adopted Budget	2021-22 Estimated Actual	2020-21 Actual
Beginning Fund Balance -	2,681,960	2,659,312	2,649,434	1,935,038
Revenue & Transfer from General Fund	914,718	413,689	414,606	840,000
Expenses	439,500	346,500	372,080	125,605
Ending Fund Balance	3,157,178	2,726,501	2,691,960	2,649,434

The objective of the **DISTRICT FACILITY CAPITAL REPLACEMENT FUND** is enhancing the quality of life for the community through fiscally responsible funding of the repair and maintenance program. Our strategy is to fund the continual lifetime maintenance obligation over a continual 30 year period.

ACCOUNT DESCRIPTION AND BUDGET JUSTIFICATION

Fund 14 - **DISTRICT FACILITY CAPITAL REPLACEMENT FUND**

Program 950 - DISTRICT FACILITY CAPITAL REPLACEMENT FUND

Revenue

Account	Description	Justification	Budget 2022-23
4900	Transfer from Gen Fund	Annual Reserve Contribution	890,000
4520	Interest	Interest from investments	24,718

ACCOUNT DESCRIPTION AND BUDGET JUSTIFICATION

Fund 14 – **DISTRICT FACILITY CAPITAL REPLACEMENT FUND**

Program 950 - DISTRICT FACILITY CAPITAL REPLACEMENT FUND

Account	Description	Justification	Budget 2022-23			
	General Common Areas					
8415	Capital Improvement	1950 Electric vehicle charging station	40,000			
	1 1	Total Ger Common	1 10/000			

Account	Description	Justification	Budget 2022-23			
	BUILDING INTERIORS					
7300	Repair & Maintenance	Component 601 – Carpet Board Room - replace Component 1110 Interior Surfaces = Repaint Administration	44,500			
8415	Capital Improvement	Component 2350 Periodic Remodel Project – Administration / Board Room Component 909 Bathrooms - Administration 907 Wall Coverings - Admin Lobby	65,000			
8487	Building Furnishing	Component 902 – Furniture Administrative Furniture / Board Room Component 911 – Check in Desk Remodel	52,000			

	Total Building	\$161,500
	Interiors	

Account	Description	Justification		Budget 2022-23
		BUILDING EXTERIORS		
7300	Repair & Maintenance	1115 Stucco – Administration & C	perations	20,000
8415	Capital Improvement	Component 717 Door Replacements and Window Addition to Lab		100,000
		Total Exter	Building iors	120,000

Account	Description	Justific	ation	Budget 2022-23			
	MECHANICAL						
7310	Maintenance & Calibration	Component 354 - Lab Equipole Lab equipment calibration	oment	12,500			
7675	Repair & Maintenance	Component 303 - HVAC		24,500			
8415	Capital Improvement	Component 370 IT Equipment Network Equipment		11,500			
	1	1	Total Mechanical	\$48,500			

Account	Description	Justification	Budget 2022-23			
	FLEET					
8415	Capital Equipment	Component 10063 Electric Vehicle - Admin	40,000			

INCOME/EXPENSE YEARS 0 TO 4

	Income / Expense Years 0 to 4				
	Fiscal Year	2022-23	2023-24	2024-25	2025-26
	Starting Reserve Balance	2,681,960	3,157,178	2,833,678	3,125,274
	One off Reserve Contribution	300000			
	Annual Reserve Contribution	590,000	453,600	489,888	529,079
	Vehicle sales				
	Interest Earnings	24,718	22,570	23,969	23,341
	Total Income	3,596,678	3,633,348	3,347,535	3,677,694
#	Component				

	Sub Total	40,000	31,930	65,246	33,328
1950	EV Charging Station	40,000			
1107	Perimeter Metal Fence - Repaint	-		12,731	-
1107	Metal Rail - Repaint	-		2,122	-
902	Exterior Furnishings - Replace	-	31,930	V=1	6,010
802	Pole Lights - Replace	-	-	*	-
707	Vehicle/Trash Gates - Replace	-	-	-	-
503	Metal Rail - Replace	-	-	: - :	-
502	Chain Link Fence - Replace	-	-	-	-
420	Large Canvas Awnings - Replace	-	-	-	-
415	Wood Pergolas - Replace	-	-		27,318
414	Flag Pole - Replace	-	-	-	-
202	Asphalt - Seal/Fill	-		50,393	-
201	Asphalt - Remove & Replace	\	-	-	-
103	Concrete Surface - ADA Entrance Work	2		-	2
Gener	al Common Areas				
#	Component				

	Income / Expense Years 0 to 4				
	Fiscal Year	2022-23	2023-24	2024-25	2025-26
Buildin	ng Interiors				
113	Coated - Floors - Resurface		10,000		
415	Electric Roll-Up Shade - Replace	-	-		
601	Carpet - Replace	32,000			
606	Vinyl Flooring (A) - Replace	-		68,959	
606	Vinyl Flooring (B) - Replace	-	-		
610	Tile Floor - Replace	-	-		
902	Furniture - Replace	25,000	31,930		
904	Kitchen (Admin) - Remodel	-	-	-	-
906	Acoustic Ceiling Panels - Replace	-	-	-	-
907	Wallcoverings - Replace	10,000			
909	Restrooms - Refurbish	10,000	-	-	-
910	Built-In Cabinetry (A) - Replace	-			
910	Built-In Cabinetry (B) - Replace	-		-	-
911	Check-In Desk - Remodel	27,000	-	-	-
912	Sinks - Replace	-	-	-	-
913	Stainless Steel Counters - Replace				
1110	Interior Surfaces - Repaint	12,500		31,827	-
2350	Periodic Remodel Projects	45,000	-	-	-
	Sub Total	161,500	41,930	100,786	-
Buildin	g Exteriors				
701	Roll-Up Doors - Replace	-	-	-	-
710	Car/FOB Reader System - Replace	-	-	-	-
715	Utility Doors - Replace	-	-	-	-
717	Windows & Doors (Glass) - Replace	100,000	-	-	-
1115	Stucco - Repaint	20,000	-	-	-
	Metal Corrugated Siding - Replace	-	-	-	-
1301			160,000	-	-
1302	Roof (Single Ply) - Replace	-	-	-	-
1308	Metal Roofs (Curved) - Replace	-	-	-	-
1309	Metal Roofs (Flat) - Replace	_	-	-	-
	Gutters/Downspouts - Replace	_	-	-	-
Sub To		120,000	160,000	_	_

	Fiscal Year	2022-23	2023-24	2024-25	2025-26
Mecha	anical	·	·	,	
302	Generator/Transfer Switch - Replace				
303	HVAC/Packaged Systems - Replace	25,000	25,750	26,523	27,318
305	Surveillance/Brivo System - Replace	-	-	-	-
306	Centrifugal Fans - Replace	-	-	-	-
309	Chiller System - Replace	-	-	-	-
328	Fire Alarm/Systems - Upgrade	-	-	-	-
332	Bolier/Water Heaters - Replace	-	-	-	-
334	Water Treatment System - Replace	-	-	-	-
354	Lab Equipment - Annual Projects	15,000	15,450	15,914	16,391
355	Lab Equipment - Replace (2008)	-	10,300	-	-
355	Lab Equipment - Replace (2010)	15,000	-	-	-
355	Lab Equipment - Replace (2011)	-	15,450	-	-
355	Lab Equipment - Replace (2014)	-	-	-	-
355	Lab Equipment - Replace (2017)	-	-	-	-
356	Deep Freezer - Replace A	-	-	-	14,205
356	Deep Freezer - Replace B	-	-	-	-
360	Chambers/Pressurer Sys - Mod/Upgrade	-	-	-	6,556
365	Bio Equipment - Partial Replace	10,000	-	-	10,927
370	IT/Audio Equip - Annual Projects	13,000	13,390	13,792	14,205
705	Gate Operators - Replace	-	19,570	-	-
712	Dispensers / Fountains - Replace	-	-	-	6,556
929	Appliances - Replace	-	18,540	-	-
1001	Backflow Devices - Replace	-	-	-	-
1312	Solar Panels (A) - Replace	-	-	-	480,800
1312	Solar Panels (B) - Replace	-	-	-	133,859
1313	Solar Panel Invertors - Replace	-	33,475	-	-
1818	Fuel Tank Controls - Replace	-	-	-	-
1903	Shop/Utility Equipment - Replace	-	-	-	-
	Sub Total	78,000	151,925	56,229	710,817
Vehicle	es				
	Full size Truck		413,885		225,645
	Electric Passenger Vehicle	40,000			
	Sub Total	40,000	413,885	-	225,645
	Total Expenses	439,500	799,670	222,261	969,790
	Ending Reserve Balance	3,157,178	2,833,678	3,125,274	2,707,904

FUNDING STATUS

		Funding Level	Rating					
		0-30%	Weak					
		31-70	Fair					
		71-100	Strong					
Year	Starting Reserve Balance	Fully Funded Balance	Percent Funded	Rating	Annual Reserve Contribution	Special Funding Needs	Interest	Projected Reserve Expenses
2023	\$2,681,960	\$4,228,998	63.4%	Fair	\$590,000	\$300,000	\$24,718	\$439,500
2024	\$3,157,178	\$4,022,228	78.5%	Strong	\$613,600	\$300,000	\$31,572	\$799,670
2025	\$3,002,680	\$4,212,466	71.3%	Strong	\$638,144		\$30,027	\$222,261
2026	\$3,448,590	\$4,698,978	73.4%	Strong	\$663,670		\$34,486	\$969,401
2027	\$3,177,344	\$4,447,794	71.4%	Strong	\$690,217		\$31,773	\$773,236
2028	\$3,126,098	\$4,270,632	73.2%	Strong	\$717,825		\$31,261	\$689,565
2029	\$3,185,619	\$4,246,004	75.0%	Strong	\$746,538		\$31,856	\$390,485
2030	\$3,573,529	\$4,326,129	82.6%	Strong	\$776,400		\$35,735	\$376,864
2031	\$4,008,800	\$4,736,601	84.6%	Strong	\$807,456		\$40,088	\$1,480,265
2032	\$3,376,079	\$5,193,902	65.0%	Fair	\$839,754		\$33,761	\$175,381
2033	\$4,074,212	\$4,549,521	89.6%	Strong	\$873,344		\$40,742	\$715,649

Coachella Valley Mosquito and Vector Control District CAPITAL PROJECT FUND BUDGET

	Proposed	Adopted Dudget	Estimated	A stud
_	Budget 2022-2023	Adopted Budget 2021-2022	Actual 2021-2022	Actual 2020-2021
Beginning Fund Balance	<u>-</u>			
REVENUE				
Transfer from General Fund Interest	500,000			
Transfers From Operating Budget Sale of Assets	500,000			
<u>_</u>				
TOTAL REVENUE	1,000,000			
CAPITAL EXPENSES				
Professional Services Capital Expenditure	40,000 200,000			
_				
TOTAL EXPENSES	240,000			
Total Revenue Less Expense =	760,000			
Ending Fund Balance	760,000			

FUND 15 – CAPITAL PROJECT - SIT BUDGET 2022-23 PROGRAM 900 –SIT INSECTORY CAPITAL PROJECT FUND

PROGRAM DESCRIPTION

BUDGET SUMMARY

900 – SIT INSECTORY CAPITAL PROJECT FUND	2022-23 Proposed Budget	2021-22 Adopted Budget	2021-22 Estimated Actual	2020-21 Actual
Beginning Fund Balance	0	0	0	0
Revenue & Transfer from General Fund	1,000,000	0	0	0
Expenditure	240,000	0	0	0
Ending Fund Balance	760,000	0	0	0

ACCOUNT DESCRIPTION AND BUDGET JUSTIFICATION Fund 15 – CAPITAL PROJECT - SIT BUDGET 2022-23 PROGRAM 900 –SIT INSECTORY CAPITAL PROJECT FUND

Revenue

Account	Description	Justification	Budget 2022-23
4900	Transfer from Gen Fund	Transfer from General Operating Fund	1,000,000

Expenditure

	Experiental				
Account	Description	Justification	Budget 2022-23		
6095	Professional Fees	Feasibility Study	40,000		
8415	Capital Expenditure	Irradiator equipment	200,000		